SOUTH HURON POLICE SERVICES BOARD

Remote Electronic Meeting – 4:05 pm Tuesday, April 13, 2021

AGENDA

- 1. Call to Order and Welcome
- 2. Disclosure of Pecuniary Interest and General Nature thereof
- 3. Changes/Additions to the Agenda
- 4. Approval of the Agenda
- 5. Approval of Minutes of previous meeting
- 6. O.P.P. Report
- 7. Delegations
- 8. Community Safety and Well-being Plan
 - Update
- 9. Correspondence
 - Office of Lisa Thompson Congratulations to Dave Frayne,
 Provincial Appointee to the South Huron Police Services Board
 - Debbie White President and Mother of Son with PTSD June is Awareness Month for Post Traumatic Stress Disorder (PTSD) – Sharing PTSD Assessment Form
- 10. New Business
- 11. Unfinished Business
 - Policing and Safety Tag Lines
 - BIA/Police Services Board Meeting Follow up
- 12. Date of Next Meeting Tuesday, May 11, 2021
- 13. Adjournment



SOUTH HURON POLICE SERVICES BOARD

Remote Electronic Meeting Tuesday, March 9, 2021 – 4:05 pm

Members Present

Chair Jim Dietrich Vice Chair Mark Hartman Member Dave Frayne

OPP Inspector Jason Younan
OPP A/Inspector Adam Illman
OPP A/S/Sqt Andrew MacIsaac

Recording Secretary Jo-Anne Fields

1. Call to Order & Welcome

Chair Jim Dietrich called the meeting to order at 4:05 pm and welcomed the members to the meeting, thanking them for their commitment to policing in South Huron. Warm welcome back to Inspector Younan.

2. <u>Disclosure of Pecuniary Interest and General Nature Thereof</u>

None declared

3. Changes/Additions to the Agenda

- None

4. Approval of the Agenda

Motion - 11/03/21

Moved by: Dave Frayne Seconded by: Mark Hartman

"That the Agenda be approved as circulated."

Disposition: Carried

5. Approval of the Minutes

Motion - 12/03/21

Moved by: Mark Hartman Seconded by: Dave Frayne

"That the minutes of February 09, 2021 meeting be approved as circulated."

Disposition: Carried

6. O.P.P. Report

- Detailed report for February was distributed prior to the meeting for review and to allow for effective discussion at the Board meeting
- A/S/Stg Andrew MacIsaac provided a comprehensive overview and explanation of the report
- February was a relatively slow month for calls for service
- 8 media releases targeting public information education and awareness
- Block training no issues presently there is a COVID breakout at the Ontario Police College in Aylmer
- School issues were discussed
- Noteworthy occurrences were reviewed
- Mental Health calls have increased
- No COVID pressures staying safe and within government guidelines
- Very few calls in February surrounding COVID-19
- Snowmobile patrol has been ongoing in South Huron this season
- Chair and members expressed that they are pleased with the format of the report
- Chair Dietrich thanked A/S/Sgt MacIsaac for providing the overview and explanation to the Board membership

Motion – 13/03/21

Moved by: Dave Frayne Seconded by: Mark Hartman

"That the O.P.P. Report be received as presented."

Disposition: Carried

7. Delegations

- None

8. Community Safety and Well-Being Plan

- The Community Safety and Well-Being Plan is on target for completion July 1, 2021

9. Correspondence

- Office of Lisa Thompson Notification of appointment of Provincial Representative Dave Frayne – Defer until the April meeting
- Ministry of Solicitor General 2020-2022 RIDE Grant Agreement Signed and copy received by the Board
- No other correspondence received

10. New Business

- OAPSB Virtual Zone 5 Meeting was held on Tuesday, March 09, 2021 at 9:30 am Joint OACP/Board Meeting was hosted by Owen Sound Police Service 88 members participated in the joint meeting and 33 in the Police Service Boards business meeting
- Dietrich and Fields remain on the Executive for another term with the OAPSB Zone 5
- Chair Dietrich noted that he received a few calls pertaining to bullying in area schools. It
 was noted that Resource Officers are in attendance at the school to address concerns and
 issues
- Chair Dietrich was asked to share details of incidents with Inspector for further investigation

11. <u>Unfinished Business</u>

- Safety tag lines roll out after COVID-19
- Follow up from the Exeter BIA Police Services update for the businesses of Exeter –
 Chair Dietrich to contact the Community Safety Officer Jamie Stanley to schedule a meeting date
- Inspector Younan thanked A/Inspector Adam Illman for his role at the Detachment for the past three months
- Chair Dietrich thanked A/Inspector for his work and assistance in Huron County and wished him well in moving forward

12. Date of Next Meeting

Next meeting of the Police Service Board will be held at the South Huron Municipal Office on Tuesday, April 13, 2021 at 4:05 pm or at the call of the Chair.

13. Adjournment

Moved by: Mark Hartman Seconded by: Dave Frayne

"That the meeting be adjourned at 4:30 pm."

Disposition: Carried

Chair – J. Dietrich Recording Secretary – J. Fields

Date

SOUTH HURON POLICE SERVICES BOARD REPORT





MARCH 2021

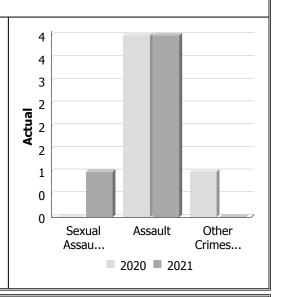
Inspector J. Younan – Detachment Commander

Police Services Board Report for South Huron Records Management System

March - 2021

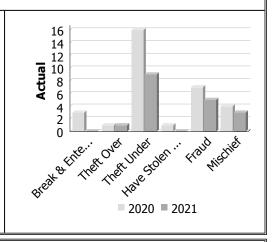
Violent Crime

Violent Crime						
Actual		Marc	ch	Year	to Date	e - March
	2020	2021	%	2020	2021	%
			Change			Change
Murder	0	0		0	0	-
Other Offences Causing Death	0	0		0	0	1
Attempted Murder	0	0		0	0	-
Sexual Assault	0	1		0	3	-
Assault	4	4	0.0%	10	9	-10.0%
Abduction	0	0		0	0	
Robbery	0	0		1	0	-100.0%
Other Crimes Against a Person	1	0	-100.0%	4	3	-25.0%
Total	5	5	0.0%	15	15	0.0%



Property Crime

Actual		Marc	ch	Year	to Date	e - March
	2020	2021	%	2020	2021	%
			Change			Change
Arson	0	0	-	0	0	
Break & Enter	3	0	-100.0%	6	8	33.3%
Theft Over	1	1	0.0%	3	4	33.3%
Theft Under	16	9	-43.8%	34	12	-64.7%
Have Stolen Goods	1	0	-100.0%	2	0	-100.0%
Fraud	7	5	-28.6%	14	13	-7.1%
Mischief	4	3	-25.0%	10	8	-20.0%
Total	32	18	-43.8%	69	45	-34.8%



Drug Crime

Actual		Marc	h	Year	Year to Date - March			
	2020	2021	%	2020	2021	%		
			Change			Change		
Possession	0	0		0	0			
Trafficking	0	0		1	0	-100.0%		
Importation and Production	0	0		0	0			
Total	0	0		1	0	-100.0%		



Clearance Rate

Detachment: 6G - HURON **Location code(s):** 6G00 - HURON

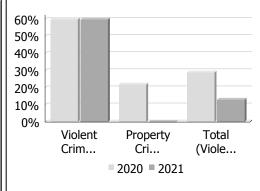
Area code(s): 6119 - Municipality of South Huron

Data source date: 2021/04/03

Report Generated by: Younan, Jason

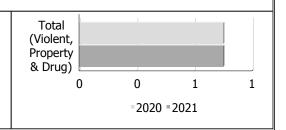
Police Services Board Report for South Huron Records Management System March - 2021

Clearance Rate		March		Year to Date - March				
	2020 2021 Difference 2		2020	2021	Difference			
Violent Crime	60.0%	60.0%	0.0%	53.3%	46.7%	-6.7%		
Property Crime	21.9%	0.0%	-21.9%	20.3%	8.9%	-11.4%		
Drug Crime				100.0%				
Total (Violent, Property & Drug)	29.0%	13.0%	-15.9%	30.3%	18.3%	-12.0%		



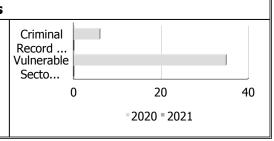
Unfounded

Unfounded		Marc	ch	Year to Date - March			
	2020	2021	% Change	2020	2021	% Change	
Total (Violent, Property & Drug)	1	1	0.0%	8	6	-25.0%	



Criminal Record and Vulnerable Sector Screening Checks

Actual		Marc	ch	Year to Date - March			
	2020	2021	%	2020	2021	%	
			Change			Change	
Criminal Record Checks	6	0	-100.0%	50	1	-98.0%	
Vulnerable Sector Screening Checks	35	0	-100.0%	194	0	-100.0%	



Data contained within this report is dynamic in nature and numbers will change over time as the Ontario Provincial Police continue to investigate and solve crime.

Data Utilized

- Major Crimes
- Niche RMS All Offence Level Business Intelligence Cube

Detachment: 6G - HURON **Location code(s):** 6G00 - HURON

Area code(s): 6119 - Municipality of South Huron

Data source date: Report Generated by: 2021/04/03 Younan, Jason

SOUTH HURON – TRAFFIC STATISTICS MARCH 2021

Offence	March 2020	March 2021	% Change	Average
Traffic Complaint	23	20	-13.04	21.5
Traffic Hazard	12	5	-58.33	8.5
MVC Reportable	7	3	-57.14	5
RIDE	2	6	200	4
MVC Non-Report.	3	2	-33.33	2.5
Impaired/Over 80	2	0	-100	1
Traffic Enforcement	1	0	-100	0.5
Dangerous Operation	0	0	0	0
Fail To Remain	0	0	0	0
Other CC Drive	0	0	0	0
Total UCR Violations	44	34	-22.73	78

<u>SOUTH HURON – FOCUSED PATROLS</u>

FOOT PATROL – Town of Exeter – 21.25 hours (officers on foot have generated positive comments by the community)



				March - 2	UZ I					
Billing Categori	es			2021		2020				
(Billing categories traditional crime gr	below do not match roupings)	March	Year to Date	Time Standard	Year To Date Weighted Hours	March	Year to Date	Time Standard	Year To Date Weighted Hours	
Violent Criminal	Sexual Assault	1	4	16.0	64.0	0	0		0.0	
Code	Invitation to Sexual Touching	0	1	16.0	16.0	0	0		0.0	
	Assault With Weapon or Causing Bodily Harm- Level 2	0	3	16.0	48.0	0	2	16.0	32.0	
	Assault-Level 1	4	6	16.0	96.0	4	9	16.0	144.0	
	Robbery, With Threat of Violence	0	0		0.0	0	1	16.0	16.0	
	Criminal Harassment	0	2	16.0	32.0	1	3	16.0	48.0	
	Indecent/Harassing Communications	0	0		0.0	0	1	16.0	16.0	
	Utter Threats to Person	0	2	16.0	32.0	0	1	16.0	16.0	
	Total	5	18	16.0	288.0	5	17	16.0	272.0	
Property Crime	Break & Enter	0	8	6.5	52.0	3	8	6.5	52.0	
Violations	Break & Enter - Firearms	0	0		0.0	1	1	6.5	6.5	
	Theft Over - Trailers	0	0		0.0	1	1	6.5	6.5	
	Theft FROM Motor Vehicle Over \$5,000	0	1	6.5	6.5	0	0		0.0	
	Theft of Motor Vehicle	0	2	6.5	13.0	0	0		0.0	
	Theft of - Snow Vehicles	0	1	6.5	6.5	0	0		0.0	
	Theft of - Farm Vehicles	0	0		0.0	0	1	6.5	6.5	
	Theft of - Construction Vehicles	1	1	6.5	6.5	0	1	6.5	6.5	
	Theft Under -master code	1	1	6.5	6.5	0	1	6.5	6.5	
	Theft under - Building	0	0		0.0	1	1	6.5	6.5	
	Theft under - Trailers	1	1	6.5	6.5	0	0		0.0	
	Theft under - Other Theft	2	4	6.5	26.0	4	11	6.5	71.5	
	Theft Under - Gasoline Drive-off	0	0		0.0	1	7	6.5	45.5	
	Theft FROM Motor Vehicle Under \$5,000	6	7	6.5	45.5	5	11	6.5	71.5	
	Theft Under \$5,000 [SHOPLIFTING]	0	0		0.0	4	8	6.5	52.0	
	Possession of Stolen Goods over \$5,000	0	0		0.0	0	1	6.5	6.5	
	Possession of Stolen Goods under \$5,000	0	0		0.0	1	1	6.5	6.5	
	Fraud -Master code	0	3	6.5	19.5	0	1	6.5	6.5	
	Fraud - Steal/Forge/Poss./Use Credit Card	1	2	6.5	13.0	1	1	6.5	6.5	
	Fraud - Forgery & Uttering	0	0		0.0	0	1	6.5	6.5	
	Fraud -Money/property/ security > \$5,000	1	2	6.5	13.0	0	1	6.5	6.5	



				warch - 2	UZ 1				
Billing Categorie	es			2021				2020	
	below do not match	March	Year to Date	Time Standard	Year To Date Weighted Hours	March	Year to Date	Time Standard	Year To Date Weighted Hours
Property Crime Violations	Fraud -Money/property/ security <= \$5,000	0	2	6.5	13.0	3	5	6.5	32.5
	Fraud - Welfare benefits	0	1	6.5	6.5	0	0		0.0
	Fraud - Other	2	2	6.5	13.0	2	4	6.5	26.0
	Personation with Intent (fraud)	0	1	6.5	6.5	0	0		0.0
	Fraud - False Pretence > \$5,000	1	1	6.5	6.5	0	0		0.0
	Identity Fraud	0	0		0.0	1	1	6.5	6.5
	Mischief - master code	3	8	6.5	52.0	4	10	6.5	65.0
	Property Damage	0	1	6.5	6.5	1	1	6.5	6.5
	Total	19	49	6.5	318.5	33	78	6.5	507.0
Other Criminal Code Violations	Possess Firearm while prohibited	0	1	7.8	7.8	0	0		0.0
(Excluding traffic)	Offensive Weapons- Possession of Weapons	0	0		0.0	1	2	7.8	15.6
	Bail Violations - Fail To Comply	2	10	7.8	78.0	1	7	7.8	54.6
	Bail Violations - Recognizance	0	1	7.8	7.8	0	0		0.0
	Disturb the Peace	1	1	7.8	7.8	0	0		0.0
	Child Pornography - Possess child pornography	0	0		0.0	0	1	7.8	7.8
	Child Pornography - Making or distributing	0	0		0.0	1	1	7.8	7.8
	Obstruct Public Peace Officer	0	0		0.0	0	1	7.8	7.8
	Fail to Attend Court	0	0		0.0	2	3	7.8	23.4
	Breach of Probation	1	1	7.8	7.8	1	1	7.8	7.8
	Public mischief - mislead peace officer	0	0		0.0	0	1	7.8	7.8
	False Fire Alarm (C.C. Charge)	0	0		0.0	0	1	7.8	7.8
	Total	4	14	7.8	109.2	6	18	7.8	140.4
Drug Possession	Possession û Opioid (other than heroin)	0	0		0.0	0	1	6.5	6.5
	DRUG Operation - Master Code	0	0		0.0	0	1	6.5	6.5
	Drug related occurrence	1	1	6.5	6.5	2	2	6.5	13.0
	Total	1	1	6.5	6.5	2	4	6.5	26.0
Drugs	Trafficking Other Controlled Drugs and Substance Act	0	0		0.0	0	1	45.9	45.9
	Trafficking û Opioid (other than heroin)	0	1	45.9	45.9	0	0		0.0
	Total	0	1	45.9	45.9	0	1	45.9	45.9



				March - 2	UZ I						
Billing Categori	es			2021			2020				
	below do not match	March	Year to Date	Time Standard	Year To Date Weighted Hours	March	Year to Date	Time Standard	Year To Date Weighted Hours		
Statutes & Acts	Landlord/Tenant	0	6	3.4	20.4	2	2	3.4	6.8		
	Mental Health Act	10	18	3.4	61.2	2	7	3.4	23.8		
	Mental Health Act - No contact with Police	0	0		0.0	1	1	3.4	3.4		
	Mental Health Act - Attempt Suicide	2	3	3.4	10.2	0	1	3.4	3.4		
	Mental Health Act û Threat of Suicide	1	6	3.4	20.4	5	12	3.4	40.8		
	Mental Health Act - Voluntary Transport	1	4	3.4	13.6	0	5	3.4	17.0		
	Mental Health Act - Placed on Form	2	2	3.4	6.8	3	4	3.4	13.6		
	Trespass To Property Act	4	11	3.4	37.4	4	6	3.4	20.4		
	Total	20	50	3.4	170.0	17	38	3.4	129.2		
Operational	Animal Rabid	0	0		0.0	0	1	3.6	3.6		
	Animal Bite	0	1	3.6	3.6	1	1	3.6	3.6		
	Animal Stray	0	0		0.0	1	4	3.6	14.4		
	Animal Injured	0	1	3.6	3.6	1	3	3.6	10.8		
	Animal - Other	0	0		0.0	1	2	3.6	7.2		
	Animal - Dog Owners Liability Act	0	1	3.6	3.6	0	0		0.0		
	Domestic Disturbance	7	13	3.6	46.8	6	12	3.6	43.2		
	Suspicious Person	11	27	3.6	97.2	30	53	3.6	190.8		
	Phone -Master code	0	0		0.0	0	1	3.6	3.6		
	Phone -Nuisance - No Charges Laid	0	1	3.6	3.6	0	0		0.0		
	Phone -Threatening - No Charges Laid	0	0		0.0	0	1	3.6	3.6		
	Fire - Building	1	2	3.6	7.2	0	2	3.6	7.2		
	Fire - Vehicle	1	1	3.6	3.6	0	0		0.0		
	Insecure Condition -Master code	0	1	3.6	3.6	1	2	3.6	7.2		
	Missing Person -Master code	0	0		0.0	0	1	3.6	3.6		
	Missing Person 12 & older	0	0		0.0	0	1	3.6	3.6		
	Missing Person Located 12 & older	0	0		0.0	0	1	3.6	3.6		
	Noise Complaint -Master code	4	5	3.6	18.0	6	9	3.6	32.4		
	Noise Complaint - Others	0	0		0.0	0	1	3.6	3.6		
	Accident - non-MVC - Master code	0	1	3.6	3.6	1	1	3.6	3.6		
	Found Property -Master code	4	10	3.6	36.0	8	15	3.6	54.0		
	Found-Others	1	1	3.6	3.6	0	1	3.6	3.6		



		2021					2020			
Billing Catego									.,	
traditional crime	s below do not match groupings)	March	Year to Date	Time Standard	Year To Date Weighted Hours	March	Year to Date	Time Standard	Year To Date Weighted Hours	
Operational	Lost Property -Master code	2	2	3.6	7.2	0	2	3.6	7.2	
	Lost License Plate	0	1	3.6	3.6	0	0		0.0	
	Lost-Personal Accessories	0	0		0.0	1	1	3.6	3.6	
	Lost-Others	1	1	3.6	3.6	0	1	3.6	3.6	
	Sudden Death - Natural Causes	1	4	3.6	14.4	0	3	3.6	10.8	
	Sudden Death - Others	0	0		0.0	0	2	3.6	7.2	
	Suspicious Vehicle	2	6	3.6	21.6	8	25	3.6	90.0	
	Trouble with Youth	2	4	3.6	14.4	0	2	3.6	7.2	
	Vehicle Recovered - Automobile	0	1	3.6	3.6	0	1	3.6	3.6	
	Vehicle Recovered - Motorcycles	0	0		0.0	1	1	3.6	3.6	
	Vehicle Recovered - Other	0	0		0.0	1	1	3.6	3.6	
	Unwanted Persons	4	9	3.6	32.4	4	8	3.6	28.8	
	Neighbour Dispute	3	6	3.6	21.6	3	11	3.6	39.6	
	Bomb Threat	0	1	3.6	3.6	0	0		0.0	
	By-Law -Master code	0	1	3.6	3.6	0	0		0.0	
	Other Municipal By-Laws	1	4	3.6	14.4	0	1	3.6	3.6	
	Assist Fire Department	2	3	3.6	10.8	0	2	3.6	7.2	
	Assist Public	5	27	3.6	97.2	33	59	3.6	212.4	
	Distressed/Overdue Motorist	0	1	3.6	3.6	0	0		0.0	
	Family Dispute	5	13	3.6	46.8	2	6	3.6	21.6	
	Total	57	149	3.6	536.4	109	238	3.6	856.8	
Operational2	False Holdup Alarm- Accidental Trip	0	1	1.3	1.3	0	2	1.3	2.6	
	False Alarm -Others	8	19	1.3	24.7	8	20	1.3	26.0	
	Keep the Peace	3	6	1.3	7.8	2	6	1.3	7.8	
	911 call / 911 hang up	4	8	1.3	10.4	2	6	1.3	7.8	
	911 call - Dropped Cell	2	4	1.3	5.2	4	10	1.3	13.0	
	Total	17	38	1.3	49.4	16	44	1.3	57.2	
Traffic	MVC (MOTOR VEHICLE COLLISION) -Master code	0	0		0.0	0	2	3.4	6.8	
	MVC - Personal Injury (MOTOR VEHICLE COLLISION)	0	3	3.4	10.2	0	3	3.4	10.2	
	MVC - Prop. Dam. Non Reportable	2	9	3.4	30.6	3	11	3.4	37.4	
	MVC - Prop. Dam. Reportable (MOTOR VEHICLE COLLISION)	3	13	3.4	44.2	5	14	3.4	47.6	

O.P.P.

Calls For Service (CFS) Billing Summary Report

Municipality of South Huron March - 2021

Billing Categories (Billing categories below do not match traditional crime groupings)		2021				2020				
		March	Year to Date	Time Standard	Year To Date Weighted Hours	March	Year to Date	Time Standard	Year To Date Weighted Hours	
Traffic	MVC - Prop. Dam. Failed to Remain (MOTOR VEHICLE COLLISION)	0	1	3.4	3.4	0	3	3.4	10.2	
	MVC - Fatal (MOTOR VEHICLE COLLISION)	0	0		0.0	1	1	3.4	3.4	
	MVC - Others (MOTOR VEHICLE COLLISION)	0	1	3.4	3.4	0	0		0.0	
	Total	5	27	3.4	91.8	9	34	3.4	115.6	
Total		128	347		1,615.7	197	472		2,150.1	

Note to Detachment Commanders:

- The content of each report is to be shared by the Detachment Commander <u>only</u> with the municipality for which it was generated. The municipality may treat this as a public document and distribute it as they wish.
- All data is sourced from the Niche RMS application. Included are 'reported' occurrences (actuals and unfounded occurrences) for 'billable' occurrences ONLY. Data is refreshed on a weekly basis.
- The Traffic category includes motor vehicle collision (MVC) occurrences entered into Niche (UCR code 8521). MVCs are NOT sourced from the eCRS application for this report.
- Only the primary violation is counted within an occurrence.
- Time standards displayed are for the 2021 billing period.

Note to Municipalities:

- Data contained within this report is dynamic in nature and numbers will change over time as the Ontario Provincial Police continues to investigate and solve crime.
- This report is NOT to be used for crime trend analysis as not all occurrences are included.
- Data groupings within this report do not match traditional crime groupings seen in other public reports such as the OPP Police Services Board reports or Statistics Canada reporting.