SOUTH HURON POLICE SERVICES BOARD

Remote Electronic Meeting – 4:05 pm Tuesday, November 08, 2022

AGENDA

- 1. Call to Order and Welcome
- 2. Disclosure of Pecuniary Interest and General Nature thereof
- 3. Changes/Additions to the Agenda
- 4. Approval of the Agenda
- 5. Approval of Minutes of previous meeting
 - September 13, 2022 As amended
 - October 11, 2022
- 6. O.P.P. Report
- 7. Delegations
 - No Delegation
- 8. Community Safety and Well-being Plan
 - Update
- 9. Correspondence
 - New additional correspondence
- 10. New Business
 - OAPSB Zone 5 Virtual Meeting Tuesday, December 13, 2022
 - Exeter's Santa Claus Parade Saturday, November 19, 2022
- 11. Unfinished Business
 - Speed Spy tool
- 12. Date of Next Meeting Tuesday, December 13, 2022
- 13. Adjournment



Remote Electronic Meeting Tuesday, September 13, 2022 – 4:05 pm

Members Present

Chair Jim Dietrich

Member Dave Frayne, Vice Chair

Member Mark Hartman

OPP Inspector Jason Younan

Delegation Director of Legislative Services/Clerk -

Rebekah Msuya-Collison

Public Dianne McCarter Recording Secretary Jo-Anne Fields

1. Call to Order & Welcome

Chair Jim Dietrich called the meeting to order at 4:05 pm and welcomed the members to the meeting, thanking them for their commitment to policing in South Huron. Special welcome to Rebekah Msuya-Collison and Diane McCarter.

2. <u>Disclosure of Pecuniary Interest and General Nature Thereof</u>

None declared

3. Changes/Additions to the Agenda

- None

4. Approval of the Agenda

Motion - 27/09/22

Moved by: Mark Hartman Seconded by: Dave Frayne

"That the Agenda be approved as circulated."

Disposition: Carried

5. Approval of the Minutes

Motion - 28/09/22

Moved by: Dave Frayne Seconded by: Mark Hartman

"That the minutes of June 14, 2022 meeting be approved as circulated."

Disposition: Carried

6. O.P.P. Report

- Detailed report for June, July and August was distributed prior to the meeting for review and to allow for effective discussion at the Board meeting
- Inspector Jason Younan provided a comprehensive overview and explanation of the report for the three-month period
- 949 occurrences were identified across South Huron during the reporting period the summer months are typically a busier time of year
- Inspector Younan noted that the date on the second column of the Traffic stats should read 2022
- Drinking and driving has increased across the County and R.I.D.E. programs have also increased by 30%
- In 2021, there were 11 R.I.D.E. programs conducted in South Huron during this reporting period In 2022 there were 32
- The 2023/2024 R.I.D.E. Program Application has been received and will be completed for submission
- Etickets continue to be issued roadside
- No particular focus patrols identified during this reporting period
- Enhanced communication with area business to address ongoing occurrences and incidents of property crimes on multiple occasions
- Inspector Younan applauded the good work of his members for their ongoing commitment to volunteerism and engagement in the community Special Olympics, Touch the Truck
- As things start to open up, calls for service hours may be on the increase
- Inspector Younan shared that the Huron County Detachment was selected to assess the new OPP Service Delivery Model
- The new OPP Service Delivery Model is a member-informed and evidence-based framework for determining the correct staffing level at OPP detachments. It is a modern, scalable model that takes into account factors driving local demand for service such as calls for service, geography and occurrence types. It prioritizes operational demands and Officer health and wellbeing, and formalizes frontline resource levels for every OPP Detachment.
- The Service Delivery Model has identified the need to increase resources including frontline Constables, Sergeants and Special Constables for court offices. Additionally, these locations will see an adjustment in the current structure and scheduling to ensure community service needs are being met. Civilian regional and detachment administration support services are being modernized to align with current needs.

- To implement the new Service Delivery Model, the OPP has requested financial support from the Provincial Government directly. Decisions specific to municipal billing are not the responsibility of the OPP
- Chair Dietrich questioned how the increase in Officers to implement the new Service Delivery Model will impact the Contract Inspector Younan stated that he will make those inquiries and report back to the Board
- Member Hartman noted that he enjoys seeing the Community involvement photos and the relationship and interaction with the Officer in the community
- Chair Dietrich thanked Inspector Younan for providing the report and for responding to member questions

Motion - 29/09/22

Moved by: Dave Frayne Seconded by: Mark Hartman

"That the O.P.P. Report be received as presented."

Disposition: Carried

7. Delegations

- Director of Legislative Services/Clerk, Rebekah Msuya-Collison provided a high-level overview of the Community Safety and Well-being Plan and steps to move forward
- Please refer to the documents shared with the Agenda Package dated September 13, 2022
 - Schedule A Proposed Framework September 2022
 - Schedule B Memo to PSB September 2022 Introduction Sector Leads
 - Schedule C Social Media Schedule 2022
 - 2022 September PSB Update CSWP
- Community Safety and Well-being Plans support safe and healthy communities through a community-based approach and seek to achieve a proactive, balanced and collaborative approach, as these complex issues cannot be addressed in isolation
- Four priority areas have been identified to address community safety and well-being in Huron County
 - Mental Health and Addictions
 - Housing and Homelessness
 - Domestic and Family Violence
 - Community Safety and Security
- Next steps will involve establishing an Oversight Committee, partnering with stakeholders
 presently in the County interest has already sparked within the organizations and some
 have presently committed to joining the Oversight Committee
- The responsibility of the Oversight Committee would be to establish an implementation plan, monitor actions identified in the Plan and report back to the Advisory Committee
- Social media messages will be created and can be easily implemented and shared with each Municipality and across the County

- Social media messaging may be an initiative that the South Huron Police Services Board could successfully undertake
- Discussion centred around the Community Safety and Well-being Plan priority areas –
 specifically Priority #4 Community Safety and Security
- For consideration, Inspector Younan suggested that the Board might consider investigating the possibility of purchasing a Speed Spy Unit that could be used in various areas of South Huron to assist with addressing speeding complaints
- A Speed Spy tool is an autonomous roadside data recorder designed to measure and record passing vehicle data
- It is a passive, low profile application capable of collecting data that will assist in monitoring traffic flow. The roads chosen to use the equipment are selected from public traffic complaints and identified through trends such as collisions, speeding and aggressive driving
- Speed Spy is a new technology that can assist in placing Officers at identified locations and times that are most effective for traffic enforcement
- The results could be shared on the website and would assist with enforcement
- This devise is not meant to replace the existing traffic management equipment used to slow traffic, but to supplement the ability to allocate resources based on the data collected
- It was suggested that the Board reach out to Steve Lund for costing purposes
- Rebekah thanked the Board Chair and members for their continued support and assistance in moving the Community Safety and Well-being Plan forward
- Chair Dietrich noted his appreciation to Rebekah for sharing her passion, commitment and involvement with the development and ongoing roll out of the Community Safety and Wellbeing Plan

Motion - 30/09/22

Moved by: Dave Frayne Seconded by: Mark Hartman

"That the Board investigate the costs to purchase a Speed Spy tool as a Community Safety and Security initiative, Priority #4 as identified in the Community Safety and Well-being Plan;

AND that an estimate to purchase a Speed Spy tool be presented at the next Board meeting for consideration in the 2022 Community Safety and Well-being Plan budget line identified for Community Safety and Well-being initiatives."

Disposition: Carried

Motion – 31/09/22

Moved by: Mark Hartman Seconded by: Dave Frayne

"That the Board approve proceeding with social media messaging and recommend the drafting of a website to be brought back to the South Huron Police Services Board for consideration."

Disposition: Carried

Motion - 32/09/22

Moved by: Mark Hartman Seconded by: Dave Frayne

"That the Board name Inspector Jason Younan, or designate to represent the Board as a member of the Community Safety and Well-being Plan Oversight Committee."

Disposition: Carried

- Inspector Younan noted that he would be pleased to be involved, supports this process and will happily assist with the Community Safety and Well-being Plan initiatives and data collection to keep moving this forward
- All media releases are public documents and can be posted on the website

8. Community Safety and Well-Being Plan

- Update provided – Item 7. Delegations

9. Correspondence

- No other correspondence received

10. New Business

- OAPSB Zone 5 Meeting Hosted by Central Huron Police Services Board Tuesday, September 13, 2022 – 9:30 am
- Board Secretary J. Fields provided a brief overview of the meeting today
- Special thank you acknowledged to Marg Anderson and the Central Huron Police Services Board for hosting the meeting in Clinton today
- Lisa Darling, OAPSB Executive Director presented on the OAPSB updates, as well as ongoing changes that can be expected in the future
- Reviewed the Strategic Plan 2022 2025
- Provincial Representatives that have completed their term are presently being extended for a six-month period
- Following the meeting, Inspector Jason Younan provided a tour of the OPP Huron
 Detachment beautiful facility and well received by the membership Inspector Younan
 praised his Officers and staff for their invaluable service, dedication and commitment to
 protecting the Community

11. <u>Unfinished Business</u>

- Nothing to report at this time

12. **Date of Next Meeting**

Next meeting of the Police Service Board will be held at the South Huron Municipal Office on Tuesday, October 11, 2022 at 4:05 pm or at the call of the Chair.

13. <u>Adjournment</u>		
<u> Motion – 33/09/22</u>		
Moved by: Seconded by:	Dave Frayne Mark Hartman e adjourned at 5:09 pn	o "
•		II.
Disposition:	Carried	
Chair – J. Dietrich		Recording Secretary – J. Fields
 Date		



SOUTH HURON POLICE SERVICES BOARD

Remote Electronic Meeting Tuesday, October 11, 2022 – 4:05 pm

Members Present

Chair Jim Dietrich

Member Dave Frayne, Vice Chair

Regrets Mark Hartman

OPP Inspector Jason Younan

Public Dianne McCarter Recording Secretary Jo-Anne Fields

1. Call to Order & Welcome

Chair Jim Dietrich called the meeting to order at 4:05 pm and welcomed the members to the meeting, thanking them for their commitment to policing in South Huron. Warm welcome to Diane McCarter who is joining us this afternoon.

2. Disclosure of Pecuniary Interest and General Nature Thereof

- None declared

3. Changes/Additions to the Agenda

- None

4. Approval of the Agenda

Motion - 34/10/22

Moved by: Dave Frayne Seconded by: Jim Dietrich

"That the Agenda be approved as circulated."

Disposition: Carried

5. Approval of the Minutes

Motion - 35/10/22

Moved by: Dave Frayne Seconded by: Jim Dietrich

Disposition: Carried

6. O.P.P. Report

- Detailed report for September was distributed prior to the meeting for review and to allow for effective discussion at the Board meeting
- Inspector Jason Younan provided a comprehensive overview and explanation of the report
- Slight increase in R.I.D.E. programs in September no charges laid
- Sadly, there was a double fatality in Municipality yesterday
- No specific focus patrols for the month of September
- Media releases reviewed and explained
- Theft under overview provided
- Noted that theft occurrences sometimes lead to further unrelated charges
- Clearance rates 26.7% for the month and 17.9% year to date
- Calls for Service were reviewed
- Possession of opioids increase from last year at the same time
- Chair Dietrich thanked Inspector Younan for providing the report

Motion - 36/10/22

Moved by: Dave Frayne Seconded by: Jim Dietrich

Disposition: Carried

7. <u>Delegations</u>

- No Delegations at this meeting

8. Community Safety and Well-Being Plan

- No update at this time

[&]quot;That the minutes of September 13, 2022 meeting be approved as circulated."

[&]quot;That the O.P.P. Report be received as presented."

9. Correspondence

- Municipality of South Huron Ministry of the Solicitor General Update Community Safety and Policing Act, 2019 and OPP Detachment Boards Noted and filed
- Municipality of South Huron Council resolution to forward Gary Pollard's correspondence to South Huron Police Services Board for comments and investigation – Request for a radar controlled speed sign to be placed on Hwy 21 north of Grand Bend, prior to the posted 50 km zone signage
- Chair Dietrich explained that this is an MTO roadway not Municipal
- Member Frayne suggested that the CHIP sign be reserved for this purpose
- Inspector Younan stated that he contacted the County to request usage of the Speed Spy unit – data can be used to determine if there is an actual or perceived problem – after review of the data, Inspector Younan can reserve the CHIP sign if required
- Dave Frayne noted that the Solicitor General contacted him to determine if he was interested in extending his Provincial Appointment – he noted that he would like to continue as the Provincial Representative on the South Huron Police Services Board

10. New Business

- R.I.D.E. Grant Application for 2022-2024 is complete and has been submitted
- Proposed South Huron Police Services Board Administration 2023 Draft Budget Draft budget was prepared for submission to South Huron Council for budget consideration

Motion - 37/10/22

Moved by: Dave Frayne Seconded by: Jim Dietrich

"THAT the 2023 proposed South Huron Police Services Board Administration budget in the amount of \$22,800.00 be forwarded to Council for consideration and approval during budget discussions."

Disposition: Carried

11. <u>Unfinished Business</u>

- Discussion centred back to the suggestion of investigating the cost to purchase a Speed Spy tool as a community safety and security initiative
- Chair Dietrich requested this information and a quote will be provided prior to the next meeting for discussion
- This unit will be an effective tool in managing traffic complaints the unit can be deployed, data analyzed and forwarded to the OPP should action be required

12. Date of Next Meeting

Next meeting of the Police Service Board will be held at the South Huron Municipal Office on Tuesday, November 8, 2022 at 4:05 pm or at the call of the Chair.

13. Adjournment

Date

Dave Frayne Jim Dietrich	
e adjourned at 4:30 p	om."
Carried	
	Recording Secretary – J. Fields
	Jim Dietrich adjourned at 4:30 p

Ontario Provincial Police – Huron Detachment



S/Sgt. lan George – Detachment Manager

Traffic Statistics

Offence	Oct 2021	Oct 22	% Change
Traffic Complaint	92	54	-41.3
MVC Reportable	7	10	42.86
RIDE	6	11	83.33
Traffic Enforcement	8	5	-37.5
Traffic Hazard	4	5	25
MVC Non-Report.	4	2	-50
Impaired/Over 80	1	1	0
Other CC Drive	1	0	-100
Dangerous Operation	0	0	0
Fail To Remain	0	0	0
Total UCR Violations	113	76	-32.74

	E-Ticket	E-Warn
Oct 2022	60	23

Focused Patrols

Focused Patrol commenced at the end of October relating to High Schools across Huron County. Traffic safety and enhanced police visibility are part of the focus. The Focused Patrol will continue until the end of the school year.

Speed Spy device was deployed to Highway 21 near Oakwood Links Lane to gather data, as per a complaint received by the South Huron Council and fowarded to the PSB. The issue is a County issue and resources will be deployed by police if data demonstrates a problem of speeding.

Media Releases

OPP DRUG WARRANT EXECUTED IN VANASTRA

Over \$38,000 Worth of Drugs Seized

(HURON EAST, ON) – A drug trafficking investigation conducted by the Huron-Perth Ontario Provincial Police (OPP) Community Street Crimes Unit (CSCU) has culminated this week in a seizure of Fentanyl and other controlled drugs & weapons.

On Thursday, October 27, 2022 members from the Huron-Perth OPP (CSCU), Huron County OPP Detachment, and West Region Emergency Response Team (ERT) executed search warrants at two separate residences in Vanastra.

As a result of the execution of the search warrants, police seized quantities of suspected Fentanyl, Methamphetamine, and Hydromorphone.



Figure 1- Seized Drugs & Weapons

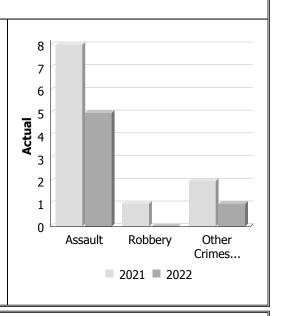
The combined estimated street value of the seized controlled substances is \$38,480.

In addition to the seized controlled substances, police also seized offence related property consisting of a cell phone and \$1,500 in Canadian currency. Police also seized a pellet rifle, pellet pistol, air soft pistol, ammunition, brass knuckles, various knives and throwing stars.

Police Services Board Report for South Huron Records Management System

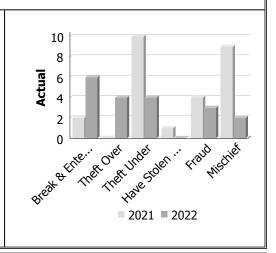
October - 2022

Violent Crime								
Actual		Octob	per	Year to Date - October				
	2021	2022	% Change	2021	2022	% Change		
Murder	0	0		0	0			
Other Offences Causing Death	0	0		0	0			
Attempted Murder	0	0		0	0			
Sexual Assault	0	0		9	10	11.1%		
Assault	8	5	-37.5%	44	37	-15.9%		
Abduction	0	0		1	0	-100.0%		
Robbery	1	0	-100.0%	1	1	0.0%		
Other Crimes Against a Person	2	1	-50.0%	18	26	44.4%		
Total	11	6	-45.5%	73	74	1.4%		



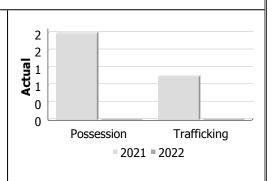
Property Crime

Actual	October			Year to Date - October			
	2021	2022	% Change	2021	2022	% Change	
Arson	0	0	1	0	0		
Break & Enter	2	6	200.0%	46	30	-34.8%	
Theft Over	0	4		14	21	50.0%	
Theft Under	10	4	-60.0%	59	55	-6.8%	
Have Stolen Goods	1	0	-100.0%	2	4	100.0%	
Fraud	4	3	-25.0%	46	36	-21.7%	
Mischief	9	2	-77.8%	43	38	-11.6%	
Total	26	19	-26.9%	210	184	-12.4%	



Drug Crime

Actual	October			Year to Date - October		
	2021	2022	% Change	2021	2022	% Change
Possession	2	0	-100.0%	7	2	-71.4%
Trafficking	1	0	-100.0%	2	2	0.0%
Importation and Production	0	0		0	0	
Total	3	0	-100.0%	9	4	-55.6%



Detachment: 6G - HURON **Location code(s):** 6G00 - HURON

Area code(s): 6119 - Municipality of South Huron

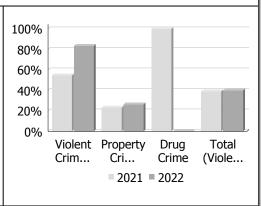
Data source date:

2022/10/29

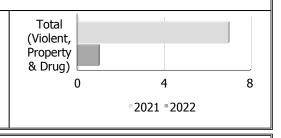
Report Generated by:
Younan, Jason

Police Services Board Report for South Huron Records Management System October - 2022

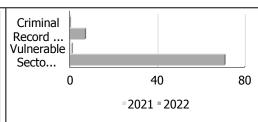
Clearance Rate							
Clearance Rate		Octobe	r	Year to Date - October			
	2021	2022	Difference	2021	2022	Difference	
Violent Crime	54.6%	83.3%	28.8%	58.9%	63.5%	4.6%	
Property Crime	23.1%	26.3%	3.2%	12.9%	18.5%	5.6%	
Drug Crime	100.0%			77.8%	75.0%	-2.8%	
Total (Violent, Property & Drug)	39.0%	40.0%	1.0%	27.6%	33.6%	6.0%	



Unfounded							
Unfounded		Octob	er	Year to Date - October			
	2021	2022	% Change	2021	2022	% Change	
Total (Violent, Property & Drug)	7	1	-85.7%	29	29	0.0%	



Criminal Record and Vulnerable Sector Screening Checks										
October Y			Year	Cri						
2021	2022	% Change	2021	2022	% Change	Rec Vuln Sec				
0	7		1	38	3,700.0%					
1	71	7,000.0%	8	235	2,837.5%					
		Octo 2021 2022 0 7	October 2021 2022 % Change 0 7	October Year to the property of the proper	October Year to Date 2021 2022 % 2021 2022 Change 1 38	October Year to Date - October 2021 2022 % 2021 2022 % Change 1 38 3,700.0%				



Data contained within this report is dynamic in nature and numbers will change over time as the Ontario Provincial Police continue to investigate and solve crime.

Data Utilized

- Major Crimes
- Niche RMS All Offence Level Business Intelligence Cube

Detachment: 6G - HURON **Location code(s):** 6G00 - HURON

Area code(s): 6119 - Municipality of South Huron

Data source date:

2022/10/29

Report Generated by:
Younan, Jason



				October	- 2022			00-	
Billing Categories (Billing categories below do not match traditional crime groupings)				2022		2021			
		October	Year to Date	Time Standard	Year To Date Weighted Hours	October	Year to Date	Time Standard	Year To Date Weighted Hours
Violent Criminal Code	Sexual Assault	0	8	16.1	128.8	0	9	16.1	144.9
Code	Sexual Interference	0	0		0.0	0	1	16.1	16.1
	Invitation to Sexual Touching	0	1	16.1	16.1	0	2	16.1	32.2
	Voyeurism	0	1	16.1	16.1	0	0		0.0
	Non-Consensual Distribution of Intimate Images	0	1	16.1	16.1	0	0		0.0
	Aggravated Assault- Level 3	0	1	16.1	16.1	0	0		0.0
	Assault With Weapon or Causing Bodily Harm- Level 2	0	13	16.1	209.3	2	12	16.1	193.2
	Assault-Level 1	5	25	16.1	402.5	5	31	16.1	499.1
	Assault Peace Officer	0	1	16.1	16.1	1	1	16.1	16.1
	Assault Peace Officer w/weapon Bodily Harm	0	0		0.0	0	1	16.1	16.1
	Forcible confinement	0	0		0.0	0	1	16.1	16.1
	Robbery, With Threat of Violence	0	1	16.1	16.1	0	0		0.0
	Robbery - Other	0	0		0.0	1	1	16.1	16.1
	Extortion	0	0		0.0	0	1	16.1	16.1
	Criminal Harassment	1	6	16.1	96.6	0	10	16.1	161.0
	Criminal Harassment - Offender Unknown	0	2	16.1	32.2	0	0		0.0
	Indecent/Harassing Communications	0	4	16.1	64.4	0	2	16.1	32.2
	Utter Threats -Master code	0	4	16.1	64.4	1	2	16.1	32.2
	Utter Threats to Person	0	13	16.1	209.3	4	8	16.1	128.8
	Total	6	81	16.1	1,304.1	14	82	16.1	1,320.2
Property Crime	Break & Enter	5	30	6.5	195.0	2	48	6.5	312.0
Violations	Unlawful in a dwelling house	1	2	6.5	13.0	0	0		0.0
	Theft Over -master code	0	2	6.5	13.0	0	0		0.0
	Theft Over - Construction Site	0	2	6.5	13.0	0	0		0.0
	Theft Over - Trailers	1	4	6.5	26.0	0	1	6.5	6.5
	Theft Over - Other Theft	1	2	6.5	13.0	0	2	6.5	13.0
	Theft Over - Boat Motor	1	1	6.5	6.5	0	0		0.0
	Theft FROM Motor Vehicle Over \$5,000	0	0		0.0	0	2	6.5	13.0
	Theft of Motor Vehicle	2	6	6.5	39.0	1	6	6.5	39.0
	Theft of - Automobile	0	1	6.5	6.5	0	0		0.0
	Theft of - Trucks	0	1	6.5	6.5	0	2	6.5	13.0



traditional crime groupings)				2022		2021					
		October	Year to Date	Time Standard	Year To Date Weighted Hours	October	Year to Date	Time Standard	Year To Date Weighted Hours		
Property Crime Violations	Theft of - Motorcycles	0	0		0.0	0	1	6.5	6.5		
	Theft of - Snow Vehicles	0	0		0.0	0	1	6.5	6.5		
	Theft of - All Terrain Vehicles	0	0		0.0	0	1	6.5	6.5		
	Theft of - Construction Vehicles	0	0		0.0	0	1	6.5	6.5		
	Theft of - Other Motor Vehicles	0	3	6.5	19.5	0	0		0.0		
	Theft Under -master code	0	4	6.5	26.0	1	4	6.5	26.0		
	Theft under - Farm Equipment	0	0		0.0	0	1	6.5	6.5		
	Theft Under - Construction Site	0	1	6.5	6.5	0	0		0.0		
	Theft under - Bicycles	2	2	6.5	13.0	2	9	6.5	58.5		
	Theft under - Trailers	0	1	6.5	6.5	0	3	6.5	19.5		
	Theft under - Other Theft	1	18	6.5	117.0	4	19	6.5	123.5		
	Theft Under - Gasoline Drive-off	0	10	6.5	65.0	1	13	6.5	84.5		
	Theft FROM Motor Vehicle Under \$5,000	0	7	6.5	45.5	0	14	6.5	91.0		
	Theft Under \$5,000 [SHOPLIFTING]	1	18	6.5	117.0	3	4	6.5	26.0		
	Possession of Stolen Goods over \$5,000	0	1	6.5	6.5	0	1	6.5	6.5		
	Possession of Stolen Goods under \$5,000	0	3	6.5	19.5	1	1	6.5	6.5		
	Fraud -Master code	0	6	6.5	39.0	0	7	6.5	45.5		
	Fraud - Steal/Forge/Poss./Use Credit Card	0	2	6.5	13.0	0	3	6.5	19.5		
	Fraud - False Pretence < = \$5,000	0	2	6.5	13.0	0	0		0.0		
	Fraud - Forgery & Uttering	0	0		0.0	0	2	6.5	13.0		
	Fraud -Money/property/ security > \$5,000	0	6	6.5	39.0	0	8	6.5	52.0		
	Fraud -Money/property/ security <= \$5,000	1	8	6.5	52.0	1	9	6.5	58.5		
	Fraud - Transportation	0	1	6.5	6.5	1	1	6.5	6.5		
	Fraud - Welfare benefits	0	0		0.0	0	1	6.5	6.5		
	Fraud - Other	2	10	6.5	65.0	2	13	6.5	84.5		
	Personation with Intent (fraud)	0	1	6.5	6.5	0	1	6.5	6.5		
	Fraud - False Pretence > \$5,000	0	0		0.0	0	1	6.5	6.5		





				2000				0004			
Billing Categories (Billing categories below do not match				2022		2021					
(Billing categories traditional crime g	below do not match roupings)	October	Year to Date	Time Standard	Year To Date Weighted Hours	October	Year to Date	Time Standard	Year To Date Weighted Hours		
Property Crime	Identity Fraud	0	0		0.0	0	1	6.5	6.5		
Violations	Mischief - master code	1	35	6.5	227.5	9	40	6.5	260.0		
	Mischief [Graffiti - Non Gang Related]	0	1	6.5	6.5	0	0		0.0		
	Interfere with lawful use, enjoyment of property	1	4	6.5	26.0	0	3	6.5	19.5		
	Property Damage	1	4	6.5	26.0	0	5	6.5	32.5		
	Total	21	199	6.5	1,293.5	28	229	6.5	1,488.5		
Other Criminal Code Violations	Possess Firearm while prohibited	0	0		0.0	0	1	7.7	7.7		
(Excluding traffic)	Offensive Weapons- Other Offensive Weapons	0	0		0.0	0	2	7.7	15.4		
	Offensive Weapons- Other Weapons Offences	0	1	7.7	7.7	0	0		0.0		
	Bail Violations - Fail To Comply	1	22	7.7	169.4	1	22	7.7	169.4		
	Bail Violations - Recognizance	0	1	7.7	7.7	0	5	7.7	38.5		
	Counterfeit Money - Master code	0	0		0.0	0	1	7.7	7.7		
	Disturb the Peace	0	3	7.7	23.1	0	4	7.7	30.8		
	Indecent acts -Other	0	0		0.0	1	1	7.7	7.7		
	Child Pornography - Possess child pornography	0	1	7.7	7.7	0	0		0.0		
	Obstruct Public Peace Officer	1	1	7.7	7.7	0	1	7.7	7.7		
	Trespass at Night	1	1	7.7	7.7	0	0		0.0		
	Breach of Probation	2	13	7.7	100.1	0	6	7.7	46.2		
	Breach of Probation -In relation to children	0	1	7.7	7.7	0	0		0.0		
	Public mischief - mislead peace officer	0	5	7.7	38.5	0	0		0.0		
	Libel - Defamatory	0	0		0.0	0	1	7.7	7.7		
	False Fire Alarm (C.C. Charge)	0	0		0.0	0	1	7.7	7.7		
	Total	5	49	7.7	377.3	2	45	7.7	346.5		
Drug Possession	Possession Cocaine	0	1	7.0	7.0	0	0		0.0		
	Possession Other Controlled Drugs and Substance Act	0	1	7.0	7.0	1	3	7.0	21.0		
	Possession - Methamphetamine (Crystal Meth)	0	0		0.0	1	4	7.0	28.0		



				Octobei							
Billing Categori				2022		2021					
(Billing categories below do not match traditional crime groupings)		October	Year to Date	Time Standard	Year To Date Weighted Hours	October	Year to Date	Time Standard	Year To Date Weighted Hours		
Drug Possession	Possession û Opioid (other than heroin)	1	4	7.0	28.0	0	0		0.0		
	Drug related occurrence	0	4	7.0	28.0	2	7	7.0	49.0		
	Total	1	10	7.0	70.0	4	14	7.0	98.0		
Drugs	Trafficking Heroin	0	0		0.0	1	1	55.1	55.1		
	Trafficking Cocaine	0	1	55.1	55.1	0	0		0.0		
	Trafficking Other Controlled Drugs and Substance Act	0	1	55.1	55.1	0	1	55.1	55.1		
	Trafficking û Opioid (other than heroin)	0	0		0.0	0	1	55.1	55.1		
	Total	0	2	55.1	110.2	1	3	55.1	165.3		
Statutes & Acts	Landlord/Tenant	0	11	3.4	37.4	3	21	3.4	71.4		
	Mental Health Act	4	37	3.4	125.8	6	43	3.4	146.2		
	Mental Health Act - No contact with Police	0	3	3.4	10.2	1	3	3.4	10.2		
	Mental Health Act - Attempt Suicide	0	3	3.4	10.2	0	8	3.4	27.2		
	Mental Health Act - Threat of Suicide	1	15	3.4	51.0	1	15	3.4	51.0		
	Mental Health Act - Voluntary Transport	0	11	3.4	37.4	2	12	3.4	40.8		
	Mental Health Act - Placed on Form	0	1	3.4	3.4	0	3	3.4	10.2		
	Mental Health Act - Apprehension	0	14	3.4	47.6	0	11	3.4	37.4		
	Custody Dispute	0	1	3.4	3.4	0	0		0.0		
	Trespass To Property Act	2	24	3.4	81.6	3	54	3.4	183.6		
	Total	7	120	3.4	408.0	16	170	3.4	578.0		
Operational	Animal -Master code	0	1	3.7	3.7	0	1	3.7	3.7		
	Animal - Left in Vehicle	0	0		0.0	0	1	3.7	3.7		
	Animal Bite	0	0		0.0	0	2	3.7	7.4		
	Animal Stray	0	4	3.7	14.8	1	6	3.7	22.2		
	Animal Injured	0	6	3.7	22.2	0	2	3.7	7.4		
	Animal - Other	0	2	3.7	7.4	1	2	3.7	7.4		
	Animal - Dog Owners Liability Act	1	1	3.7	3.7	0	1	3.7	3.7		
	Domestic Disturbance	6	75	3.7	277.5	7	55	3.7	203.5		
	Suspicious Person	14	117	3.7	432.9	18	160	3.7	592.0		
	Homeless Person	0	1	3.7	3.7	0	2	3.7	7.4		
	Phone -Nuisance - No Charges Laid	1	7	3.7	25.9	0	4	3.7	14.8		
	Phone -Obscene - No Charges Laid	0	1	3.7	3.7	0	0		0.0		



Billing Catego	ories			2022		2021					
(Billing categories below do not match traditional crime groupings)		October	Year to Date	Time Standard	Year To Date Weighted Hours	October	Year to Date	Time Standard	Year To Date Weighted Hours		
Operational	Phone -Threatening - No Charges Laid	0	1	3.7	3.7	0	0		0.0		
	Fire - Building	1	8	3.7	29.6	0	6	3.7	22.2		
	Fire - Vehicle	1	1	3.7	3.7	0	4	3.7	14.8		
	Fire - Other	0	0		0.0	0	3	3.7	11.1		
	Insecure Condition - Master code	0	3	3.7	11.1	1	3	3.7	11.1		
	Insecure Condition - Building	0	0		0.0	0	1	3.7	3.7		
	Missing Person -Master code	0	3	3.7	11.1	0	0		0.0		
	Missing Person under 12	0	0		0.0	0	2	3.7	7.4		
	Missing Person 12 & older	0	6	3.7	22.2	0	2	3.7	7.4		
	Missing Person Located Under 12	0	2	3.7	7.4	0	1	3.7	3.7		
	Missing Person Located 12 & older	0	3	3.7	11.1	0	2	3.7	7.4		
	Noise Complaint -Master code	1	23	3.7	85.1	2	56	3.7	207.2		
	Noise Complaint - Vehicle	0	0		0.0	0	1	3.7	3.7		
	Noise Complaint - Residence	0	4	3.7	14.8	0	4	3.7	14.8		
	Noise Complaint - Animal	0	2	3.7	7.4	0	1	3.7	3.7		
	Noise Complaint - Others	0	2	3.7	7.4	0	3	3.7	11.1		
	Accident - non-MVC - Master code	0	1	3.7	3.7	0	1	3.7	3.7		
	Accident - non-MVC - Construction Site	0	0		0.0	1	1	3.7	3.7		
	Found Property -Master code	2	21	3.7	77.7	2	30	3.7	111.0		
	Found - License Plate	0	0		0.0	0	1	3.7	3.7		
	Found-Personal Accessories	0	1	3.7	3.7	0	2	3.7	7.4		
	Found-Household Property	0	2	3.7	7.4	0	2	3.7	7.4		
	Found-Machinery & Tools	0	0		0.0	0	1	3.7	3.7		
	Found-Others	0	2	3.7	7.4	0	2	3.7	7.4		
	Lost Property -Master code	1	3	3.7	11.1	0	4	3.7	14.8		
	Lost License Plate	0	3	3.7	11.1	0	2	3.7	7.4		
	Lost-Domestic Appliances	0	0		0.0	0	1	3.7	3.7		





Billing Categories (Billing categories below do not match traditional crime groupings)				2022		2021					
		October	Year to Date	Time Standard	Year To Date Weighted Hours	October	Year to Date	Time Standard	Year To Date Weighted Hours		
Operational	Lost-Personal Accessories	0	4	3.7	14.8	1	2	3.7	7.4		
	Lost-Jewellery	0	0		0.0	0	1	3.7	3.7		
	Lost-Others	0	0		0.0	1	3	3.7	11.1		
	Sudden Death - Suicide	0	0		0.0	0	1	3.7	3.7		
	Sudden Death - Natural Causes	2	14	3.7	51.8	1	17	3.7	62.9		
	Sudden Death - Others	0	2	3.7	7.4	0	0		0.0		
	Sudden Death - Apparent Overdose- Overdose	0	1	3.7	3.7	0	0		0.0		
	Suspicious Vehicle	3	38	3.7	140.6	6	40	3.7	148.0		
	Trouble with Youth	1	8	3.7	29.6	3	22	3.7	81.4		
	Vehicle Recovered - Automobile	0	3	3.7	11.1	0	1	3.7	3.7		
	Vehicle Recovered - Trucks	0	0		0.0	0	1	3.7	3.7		
	Unwanted Persons	8	39	3.7	144.3	5	43	3.7	159.1		
	Neighbour Dispute	2	39	3.7	144.3	1	26	3.7	96.2		
	Bomb Threat	0	0		0.0	0	1	3.7	3.7		
	By-Law -Master code	0	3	3.7	11.1	0	4	3.7	14.8		
	Noise By-Law	0	2	3.7	7.4	0	0		0.0		
	Other Municipal By- Laws	0	2	3.7	7.4	0	8	3.7	29.6		
	Fireworks By-Law	0	2	3.7	7.4	0	0		0.0		
	Traffic By-Law	0	3	3.7	11.1	0	0		0.0		
	Assist Fire Department	0	4	3.7	14.8	0	7	3.7	25.9		
	Assist Public	11	126	3.7	466.2	13	109	3.7	403.3		
	Distressed/Overdue Motorist	0	3	3.7	11.1	0	1	3.7	3.7		
	Family Dispute	3	39	3.7	144.3	8	43	3.7	159.1		
	Protest - Demonstration	0	1	3.7	3.7	0	0		0.0		
	Total	58	639	3.7	2,364.3	72	702	3.7	2,597.4		
Operational2	False Alarm-Accidental Trip	0	1	1.3	1.3	0	0		0.0		
	False Holdup Alarm- Accidental Trip	0	3	1.3	3.9	1	6	1.3	7.8		
	False Alarm -Others	6	73	1.3	94.9	11	95	1.3	123.5		
	Keep the Peace	4	27	1.3	35.1	5	42	1.3	54.6		
	911 call / 911 hang up	1	21	1.3	27.3	1	21	1.3	27.3		
	911 call - Dropped Cell	1	13	1.3	16.9	1	19	1.3	24.7		
	Total	12	138	1.3	179.4	19	183	1.3	237.9		



Municipality of South Huron October - 2022

Billing Categories (Billing categories below do not match traditional crime groupings)				2022		2021				
		October	Year to Date	Time Standard	Year To Date Weighted Hours	Octo	ber	Year to Date	Time Standard	Year To Date Weighted Hours
Traffic	MVC (MOTOR VEHICLE COLLISION) -Master code	0	2	3.5	7.0		0	1	3.5	3.5
	MVC - Personal Injury (MOTOR VEHICLE COLLISION)	0	11	3.5	38.5		2	9	3.5	31.5
	MVC - Prop. Dam. Non Reportable	1	28	3.5	98.0		4	29	3.5	101.5
	MVC - Prop. Dam. Reportable (MOTOR VEHICLE COLLISION)	8	66	3.5	231.0		5	62	3.5	217.0
	MVC - Prop. Dam. Failed to Remain (MOTOR VEHICLE COLLISION)	0	9	3.5	31.5		0	7	3.5	24.5
	MVC - Pers. Inj. Failed To Remain (MOTOR VEHICLE COLLISION)	0	0		0.0		0	1	3.5	3.5
	MVC - Fatal (MOTOR VEHICLE COLLISION)	1	1	3.5	3.5		0	1	3.5	3.5
	MVC - Others (MOTOR VEHICLE COLLISION)	0	0		0.0		1	2	3.5	7.0
	Total	10	117	3.5	409.5		12	112	3.5	392.0
Total		120	1,355		6,516.3		168	1,540		7,223.8

Note to Detachment Commanders:

- The content of each report is to be shared by the Detachment Commander <u>only</u> with the municipality for which it was generated. The municipality may treat this as a public document and distribute it as they wish.
- All data is sourced from the Niche RMS application. Included are 'reported' occurrences (actuals and unfounded occurrences) for 'billable' occurrences ONLY. Data is refreshed on a weekly basis.
- The Traffic category includes motor vehicle collision (MVC) occurrences entered into Niche (UCR code 8521). MVCs are NOT sourced from the eCRS application for this report.
- Only the primary violation is counted within an occurrence.
- Time standards displayed are for the 2021 billing period.

Note to Municipalities:

- Data contained within this report is dynamic in nature and numbers will change over time as the Ontario Provincial Police continues to investigate and solve crime.
- This report is NOT to be used for crime trend analysis as not all occurrences are included.
- Data groupings within this report do not match traditional crime groupings seen in other public reports such as the OPP Police Services Board reports or Statistics Canada reporting.