SOUTH HURON POLICE SERVICES BOARD

Remote Electronic Meeting – 4:05 pm Tuesday, December 8, 2020

AGENDA

- 1. Call to Order and Welcome
- 2. Disclosure of Pecuniary Interest and General Nature thereof
- 3. Changes/Additions to the Agenda
- 4. Approval of the Agenda
- 5. Approval of Minutes of previous meeting
- 6. O.P.P. Report
- 7. Delegations
- 8. Community Safety and Well-being Plan
 - Update
- 9. Correspondence
 - Office of Lisa Thompson Defer until January 2021
 - Manager, Exeter BIA expressed concerns of individuals in the southwest alley of the business area
 - Ministry of Solicitor General R.I.D.E. Grant application approved, signed and submitted
 - Municipality of South Huron email shared Huron Perth Public Health – Disposed needle exchange box

10. New Business

 Website Enhancement – Notices, Concerns, Issues, Best Practices, Partnerships – Sharing information to the public

11. Unfinished Business

- Policing and Safety Tag Lines
- South Huron Police Services Board By-Law No 2019-01 Agenda for approval January 2021 – any further comments
- 12. Date of Next Meeting Tuesday, January 12, 2021
- 13. Adjournment



SOUTH HURON POLICE SERVICES BOARD

Remote Electronic Meeting Tuesday, November 10, 2020 – 4:05 pm

Members Present

Chair Jim Dietrich
Vice Chair Mark Hartman
Member Dave Frayne

OPP Staff Sgt David Sinko

OPP Inspector/Interim Commander Rob Scott

Recording Secretary Jo-Anne Fields

1. <u>Call to Order & Welcome</u>

Chair Jim Dietrich called the meeting to order at 4:05 pm and welcomed the members to the meeting, thanking them for their commitment to policing in South Huron.

2. <u>Disclosure of Pecuniary Interest and General Nature Thereof</u>

None declared

3. Changes/Additions to the Agenda

- None

4. Approval of the Agenda

Motion - 32/11/20

Moved by: Dave Frayne Seconded by: Mark Hartman

"That the Agenda be approved as circulated."

Disposition: Carried

5. Approval of the Minutes

Motion - 33/11/20

Moved by: Mark Hartman Seconded by: Dave Frayne

"That the minutes of October 13, 2020 meeting be approved as circulated."

Disposition: Carried

6. O.P.P. Report

- Detailed report for October was distributed prior to the meeting for review and to allow for effective discussion at the Board meeting
- Staff Sgt David Sinko and Inspector/Interim Commander Rob Scott provided a comprehensive overview and explanation of the report
- Calls for service were down considerably compared to the last two years COVID has
 played a significant role in reduced numbers people are not out and about as much as
 in the past reduced calls for services are reflective in other Huron County communities
- Reviewed the DAR Community Safety statistics
- Noted that Four R.I.D.E. programs were conducted in October in South Huron
- Block Training resumed in September
- School resource officer seeking backfill person during absence of resource officers
- Reviewed and explained Noteworthy Occurrences
- Mental Health calls have increased over the same period last year
- Detachment and Community Pressures were shared and discussed with the Board membership
- OPP are conducting compliance checks on people returning to Huron County after travelling in other Provinces and/or Countries
- People that have travelled must quarantine for 14 days OPP are ensuring compliance
- Criminal Records Checks efficiencies identified in the process update provided
- Calls for Service Billing Summary Report Down just over 1,000 hours year over year
- Proactive policing work continues
- Calls for Service Billing Summary Chair Dietrich questioned how the hours were determined under the "Time Standard" column Contract Policing This is a Provincial average established to allocate hours to a specific call for service
- Chair Dietrich thanked Staff Sgt Sinko and Inspector/Interim Commander Rob Scott for providing the overview, explanation and background information

Motion - 34/11/20

Moved by: Dave Frayne Seconded by: Mark Hartman

"That the O.P.P. Report be received as presented."

Disposition: Carried

7. <u>Delegations</u>

- None

8. Community Safety and Well-Being Plan

- The Community Safety and Well-Being Plan is moving forward
- Zoom Meeting scheduled November 17, 2020 at 2 pm
- Working together with Huron County partners to roll the plan out

9. Correspondence

- Office of Lisa Thompson Notification of appointment of Provincial Representative Dave Frayne – Defer until the December meeting or until such time as the Board can meet in person
- South Huron Council Office of the Solicitor General October 2, 2020 update initiatives
- Drug concerns in alley adjacent to Main Street
- H2Oi Rally Grand Bend Response from Chair Dietrich to OPP surrounding positive comments towards police response to the event – Chair Dietrich re-iterated his thanks and appreciation toward the Huron Detachment and their combined efforts with other area Detachments
- Inspector/Interim Commander Rob Scott noted his sincere thanks to the Municipal staff and Council for creating the Major Events By-Law – this document confirms that processes are in place to ensure a safe and enjoyable atmosphere at large events – brings everyone involved together to discuss the event in detail, ensuring the safety of the community through proper processes
- Event planners are aware of what is expected of them and places the responsibility and cost on the planners of these events
- OPP Delegation to South Huron Council OPP Billing Model and Municipal Policing Cost Recovery – Response and follow up
- OAPSB Membership Renewal Completed for payment in 2021
- No other correspondence was received

10. New Business

In consultation with the Chair and the host community, the December OAPSB Zone 5
 Meeting was cancelled due to COVID-19

11. <u>Unfinished Business</u>

- Safety tag lines roll out after COVID-19
- South Huron Police Services Board By-Law No 2019-01 Circulated to the membership for comment
- Vice Chair Mark Hartman questioned the change to the scope of the communication piece in the present by-law ensures that personal information is not disclosed to the public

12. <u>Date of Next Meeting</u>

Next meeting of the Police Service Board will be held at the South Huron Municipal Office on Tuesday, December 8, 2020 at 4:05 pm or at the call of the Chair.

13. Adjournment

Motion – 34/11/20	
Moved by: Seconded by:	Mark Hartman Dave Frayne
"That the meeting be a	djourned at 4:55 pm."
Disposition:	Carried
Chair – J. Dietrich	Recording Secretary – J. Fields
Date	



SOUTH HURON POLICE SERVICES BOARD

Special Meeting – At the Call of the Chair Remote Electronic Meeting Tuesday, November 24, 2020 – 4:05 pm

Members Present

Chair Jim Dietrich
Vice Chair Mark Hartman
Member Dave Frayne
Recording Secretary Jo-Anne Fields

1. Call to Order & Welcome

Chair Jim Dietrich called the meeting to order at 4:05 pm and welcomed the members to the meeting, thanking them for their commitment to policing in South Huron.

2. Disclosure of Pecuniary Interest and General Nature Thereof

None declared

3. Changes/Additions to the Agenda

- None

4. Approval of the Agenda

Motion - 35/11/20

Moved by: Mark Hartman Seconded by: Dave Frayne

"That the Agenda be approved as circulated."

Disposition: Carried

5. Approval of the Minutes

- November 10, 2020 meeting minutes will be approved at the next regular meeting of the Board on December 08, 2020

6. O.P.P. Report

- No OPP Report

7. Delegations

- None

8. Community Safety and Well-Being Plan

- The Community Safety and Well-Being Plan is moving forward
- Zoom Meeting held November 17, 2020 at 2 pm
- The working group received a proposal from the Social Research and Planning Council (United Way) for a plan that would take a regional strategy for Community Safety and Well-Being for Huron County which includes further research, data compilation, preparation of the plan and coordination of the Advisory Committee
- The working group discussed the current budget requested from each Municipality of \$5,000 and identified that the budget for 2021 for the plan will be \$10,000 per Municipality

9. <u>Correspondence</u>

No correspondence was received

10. New Business

- Budget 2021 Amendment to the proposed 2021 South Huron Police Services Board Administration Budget Community Safety and Well-Being Plan submitted with a budget figure of \$5,000.00 increase this amount to \$10,000.00 and re-submit to the Director of Financial Services
- Corporate Zoom Account
- Administration supplies and photocopies

Motion - 36/11/20

Moved by: Dave Frayne Seconded by: Mark Hartman

"That the proposed 2021 South Huron Police Services Board Administration Budget in the amount of \$17,759.00 be amended to reflect a \$10,000.00 budget amount for the Community Safety and Well-being Plan Development;

AND THAT the amended proposed 2021 budget be approved by the Police Services Board in the amount of \$22,759.00;

AND THAT the proposed 2021 South Huron Police Services Board Administration budget in the amount of \$22,759.00 be forwarded to the Director of Financial Services for Council consideration during budget deliberations."

Disposition: Carried

Motion - 37/11/20

Moved by: Mark Hartman Seconded by: Dave Frayne

"That the Secretary of the Police Services Board be authorized to purchase a Corporate PRO Zoom Account for the purpose of hosting electronic Police Services Board meetings."

Disposition: Carried

<u>Motion – 38/11/20</u>

Moved by: Dave Frayne Seconded by: Mark Hartman

"That the Secretary be authorized to submit expenditures incurred for photocopies, purchase of electronic hard drive for storage of files and other such expenses related to the Police Services Board."

Disposition: Carried

11. Unfinished Business

No unfinished business

12. <u>Date of Next Meeting</u>

Next meeting of the Police Service Board will be held at the South Huron Municipal Office on Tuesday, December 08, 2021 at 4:05 pm or at the call of the Chair.

13. Adjournment

Motion – 39/11/20

Moved by: Mark Hartman Seconded by: Dave Frayne

'That the meeting be adjourned at 4:25 pm."				
Disposition:	Carried			
Chair – J. Dietrich		Recording Secretary – J. Fields		
Date		_		

SOUTH HURON POLICE SERVICES BOARD REPORT





NOVEMBER 2020

Inspector Rob Scott – Detachment Commander

Cal	IJς	for	Ser	vice
Ou!	ııs	101	JUI	VICC

2020: 238	2019: 345	2018: 314
-----------	-----------	-----------

Public Complaints

Policy	Nil
Service	Nil
Conduct	Nil

Secondary Employment

N/A

DAR - Community Safety / Mobilization Hours

Number of Cruiser Patrol Hours:	138.50
Number of Foot Patrol Hours:	7.50
Number of School Patrol Hours:	5.00
Number of Specialized Patrol Hours:	Nil
Number of Focused Patrol Hours:	5.00
Number of Community Mobilization Hours:	6.00
Number of RIDE Program Hours:	12.00
Number of Auxiliary Hours:	NA – COVID19

Detachment Initiatives

Number of Targeted Media Releases:	3 media releases were placed on the Huron County Media Portal relating to South Huron			
	We had two more stolen vehicles reported in South Huron for November			
	Media releases are put out to in an attempt to educate, create awareness, and emphasize the need for the public's help in solving crimes.			
Crime and Traffic Campaigns/Initiatives:	There were 13 collisions in South Huron in November. 2 involved personal injury. The remaining 11 were all property damage.			
	During the month of November there were 12 RIDE program in South Huron.			
Public Education Campaigns:	12 Media releases were issued this past month pertaining to county-wide information and/or public education campaigns.			
	We continue to encourage people to always secure their property and to not leave valuables in their vehicles. Theft of Motor Vehicles and contents of the vehicles is still an on-going concern throughout the County including South Huron.			
Crime Stoppers:	18 Total new OPP tips			
	O4 Huron Drugs14 Huron Intelligence			
Continuous Learning:	Block Training resumed in September. Other Virtual courses are also coming online. TTCI – General Investigative Training and the Coach Officer Course to name a few.			

Community Engagement

School/Youth Officer	There were five incidents in November at South Huron Schools. 3 were
Hours / Calls for	minor calls at the Exeter Public School. One property related call at Precious
Service:	Blood Catholic School and one Traffic related occurrence at SHDHS where a
	17 year old male was charged with Stunt Driving for doing a burn out on the
	street near the school and also Careless driving when he failed to stop at 2
	posted stop signs.

	The school resource officer has been engaged with the South Huron schools. We also have our Community Safety Officer Jamie Stanley engaged with these schools as well. They are maintaining regular contact with the school administrative staff and working through any issues that might arise. School presentations are happening to the classes within the COVID19 guidelines the school has developed.
Community Mobilization Officer:	There were 17 mental health calls for service in South Huron in November. Up from 15 in the same month in 2019.
Focused Patrol Initiatives:	There is one focused patrol currently in South Huron during the month of November. The Huron OPP are currently running focused patrols with the South Huron area schools. This is to support school safety. Officers are patrolling the schools on foot and by cruiser curbing poor behaviour and supporting school staff with the re-opening policies. Also road safety is one of our priorities as well. Reducing risk of injury by deterring poor driving behaviour. South Huron had no calls for service related to COVID19 in November.
Community Events:	None scheduled during this time period.

Noteworthy Occurrences

- A 54 year old male was charged with Sexual assault in relation to an 18 year old female victim
- A 49 year old male was stopped and found to be a suspended driver. Charged accordingly
- A 58 year old male was stopped and found to be a suspended driver. Charged accordingly
- A 48 year old male was stopped driving a tractor trailer unit and charged with having a fake, home-made paper plate attached to the trailer.
- There were two more stolen motor vehicles in South Huron during November

Looking Forward

Trends:	 Violent Crimes have seen a decrease falling from 8 in November 2019
	to 5 in November 2020. There was 1 sexual assault reported in
	November 2020 up from none in November 2019.

	 Break and enter occurrences increased from 2 in November 2019 to 3 in November 2020. Theft complaints (Over & Under) decreased from 9 in November 2019 to 5 in November 2020. Mental Health calls increased from 15 in November 2019 to 17 in November 2020. Crisis Team member continues to be engaged with proactive and reactive responses within Huron County throughout the COVID19 Crisis trying to further reduce these numbers.
Detachment Pressures:	 COVID 19 pressures. Corporate planning, preparation and ongoing changes to procedures and legislation. With the ever changing position on closures from the Province we are always fielding questions from the Public on allowable limits on social events. Planning is underway on how to deliver course material to students using a COVID19 approved method. Consultation with the school boards is on-going. Dealing with Mental Health calls and managing residents in crisis. Utilizing all available resources from CMHA, Social Services. MCRRT and Out of the Cold shelter and counselling services.
Community Pressures:	 Get the message out to lock vehicles and not leave valuables in vehicle. Still having issues with minor preventable thefts with a few simple preventative measures. COVID19 - Focus on education while ensuring the safety of the public. Complete Crime Abatement checks on criminals currently charged with offences, on conditions and at high risk for re-offending Stay current on the changing rules as the Province slowly tightens restrictions during this 2nd wave of the Pandemic now that Huron-Perth are in condition orange.

Police Services Board Report for South Huron

Records Management System November - 2020

0

19

75

1

15.8%

-9.3%

22

68

Violent Crime						
Actual	November			Year to Date - November		
	2019	2020	% Change	2019	2020	% Change
Murder	0	0		0	0	
Other Offences Causing Death	0	0		0	0	
Attempted Murder	0	0		0	0	
Sexual Assault	0	1		11	9	-18.2%
Assault	6	1	-83.3%	45	35	-22.2%
Abduction	0	0		0	1	

0

2

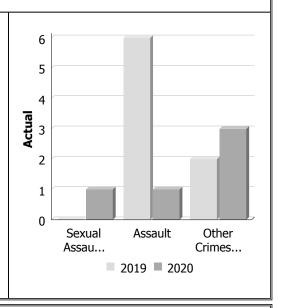
8

0

3

50.0%

5 -37.5%



Property Crime

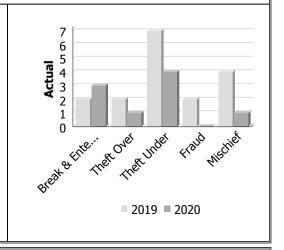
Other Crimes Against a

Robbery

Person


Total

Actual		Novem	nber	Year to Date - November			
	2019	2020	% Change	2019	2020	% Change	
Arson	0	0		0	0		
Break & Enter	2	3	50.0%	60	32	-46.7%	
Theft Over	2	1	-50.0%	34	18	-47.1%	
Theft Under	7	4	-42.9%	106	105	-0.9%	
Have Stolen Goods	0	0		4	9	125.0%	
Fraud	2	0	-100.0%	40	49	22.5%	
Mischief	4	1	-75.0%	39	43	10.3%	
Total	17	9	-47.1%	283	256	-9.5%	



Drug Crime

Actual		Novem	ber	Year to Date - November			
	2019	2020	% Change	2019	2020	% Change	
Possession	0	0	-	5	3	-40.0%	
Trafficking	0	0	1	5	1	-80.0%	
Importation and Production	0	0		0	0		
Total	0	0		10	4	-60.0%	



Detachment: 6G - HURON **Location code(s):** 6G00 - HURON

Area code(s): 6119 - Municipality of South Huron

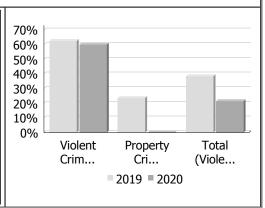
Data source date:

2020/11/28


Report Generated by:
Nesbitt, Russell

Police Services Board Report for South Huron Records Management System November - 2020

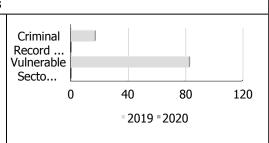
Clearance Rate										
Clearance Rate		Novemb	er	Year to Date - November						
	2019	2019 2020 Difference 2019 2020 Difference								
Violent Crime	62.5%	60.0%	-2.5%	69.3%	66.2%	-3.2%				
Property Crime	23.5%	0.0%	-23.5%	15.6%	16.8%	1.2%				
Drug Crime				80.0%	75.0%	-5.0%				
Total (Violent, Property & Drug)	38.5%	21.4%	-17.0%	30.2%	29.7%	-0.5%				



Unfounded											
Unfounded	November Year to Date - November										
	2019 2020 % 2019 2020 % Change										
Total (Violent, Property & Drug)	5	2	-60.0%	40	33	-17.5%					



Criminal Record and	Vuln	erab	le Secto	r Scr	eenin	g Check	(S		
Actual		Novem	nber	Year to Date - November				Criminal Record	
	2019	2020	% Change	2019	2020	% Change		Vulnerable Secto	
Criminal Record Checks	17	0	-100.0%	174	60	-65.5%		0	40
Vulnerable Sector Screening Checks	83	0	-100.0%	961	263	-72.6%			- 2



Data contained within this report is dynamic in nature and numbers will change over time as the Ontario Provincial Police continue to investigate and solve crime.

Data Utilized

- Major Crimes
- Niche RMS All Offence Level Business Intelligence Cube

Detachment: 6G - HURON **Location code(s):** 6G00 - HURON

Area code(s): 6119 - Municipality of South Huron

Data source date:

2020/11/28

Report Generated by:
Nesbitt, Russell



Billing Catego	tilling Categories			2020		2019				
	es below do not match	November	Year to Date	Time Standard	Year To Date Weighted Hours	November	Year to Date	Time Standard	Year To Date Weighted Hours	
Violent Criminal Code	Sexual Assault With a Weapon	0	0		0.0	0	1	15.9	15.9	
	Sexual Assault	0	3	15.9	47.7	0	10	15.9	159.0	
	Sexual Interference	0	5	15.9	79.5	1	2	15.9	31.8	
	Sexual Exploitation	1	1	15.9	15.9	0	0		0.0	
	Voyeurism	0	0		0.0	0	1	15.9	15.9	
	Non-Consensual Distribution of Intimate Images	0	2	15.9	31.8	0	0		0.0	
	Aggravated Assault- Level 3	0	2	15.9	31.8	0	1	15.9	15.9	
	Assault With Weapon or Causing Bodily Harm-Level 2	0	9	15.9	143.1	0	5	15.9	79.5	
	Assault-Level 1	2	26	15.9	413.4	6	41	15.9	651.9	
	Assault Peace Officer	0	1	15.9	15.9	0	1	15.9	15.9	
	Assault Peace Officer w/weapon Bodily Harm	0	0		0.0	0	1	15.9	15.9	
_!	Criminal Negligence: Bodily Harm	0	1	15.9	15.9	0	0		0.0	
	Forcible confinement	0	1	15.9	15.9	0	0		0.0	
	Robbery, With Threat of Violence	0	1	15.9	15.9	0	0		0.0	
	Extortion	0	0		0.0	0	1	15.9	15.9	
	Criminal Harassment	1	9	15.9	143.1	1	10	15.9	159.0	
	Criminal Harassment - Offender Unknown	0	0		0.0	1	2	15.9	31.8	
	Indecent/Harassing Communications	0	4	15.9	63.6	0	1	15.9	15.9	
	Utter Threats to Person	2	11	15.9	174.9	1	13	15.9	206.7	
	Utter Threats to Person -Police Officer	0	1	15.9	15.9	0	0		0.0	
	Total	6	77	15.9	1,224.3	10	90	15.9	1,431.0	
Property Crime	Break & Enter	4	37	6.8	251.6	2	62	6.8	421.6	
Violations	Unlawful in a dwelling house	0	1	6.8	6.8	0	0		0.0	
	Break & Enter - Firearms	0	2	6.8	13.6	0	1	6.8	6.8	
	Theft Over - Farm Agricultural Produce	0	1	6.8	6.8	0	0		0.0	
	Theft Over - Trailers	0	1	6.8	6.8	0	2	6.8	13.6	
	Theft Over - Other Theft	0	0		0.0	0	3	6.8	20.4	



Billing Catego	orioe			2020	Jei - 2020	2019				
	es below do not match	November	Year to Date	Time Standard	Year To Date Weighted Hours	November	Year to Date	Time Standard	Year To Date Weighted Hours	
Property Crime	Theft of - Mail	0	1	6.8	6.8	0	1	6.8	6.8	
Violations	Theft FROM Motor Vehicle Over \$5,000	0	0		0.0	0	1	6.8	6.8	
	Theft of Motor Vehicle	0	8	6.8	54.4	0	6	6.8	40.8	
	Theft of - Automobile	0	0		0.0	1	7	6.8	47.6	
	Theft of - Trucks	0	3	6.8	20.4	0	8	6.8	54.4	
	Theft of - Motorcycles	1	1	6.8	6.8	0	2	6.8	13.6	
	Theft of - All Terrain Vehicles	0	2	6.8	13.6	0	3	6.8	20.4	
	Theft of - Farm Vehicles	0	2	6.8	13.6	1	1	6.8	6.8	
	Theft of - Construction Vehicles	0	1	6.8	6.8	0	0		0.0	
	Theft of - Other Motor Vehicles	0	0		0.0	0	3	6.8	20.4	
	Theft Under -master code	0	8	6.8	54.4	0	5	6.8	34.0	
	Theft under - Farm Equipment	0	0		0.0	1	2	6.8	13.6	
	Theft Under - Construction Site	0	1	6.8	6.8	0	0		0.0	
	Theft under - Bicycles	1	6	6.8	40.8	1	7	6.8	47.6	
	Theft under - Building	0	1	6.8	6.8	0	1	6.8	6.8	
	Theft under - Persons	0	0		0.0	0	3	6.8	20.4	
	Theft under - Trailers	0	0		0.0	0	3	6.8	20.4	
	Theft under - Other Theft	1	46	6.8	312.8	1	37	6.8	251.6	
	Theft under - Boat (Vessel)	0	1	6.8	6.8	0	0		0.0	
	Theft Under - Gasoline Drive-off	1	25	6.8	170.0	1	19	6.8	129.2	
	Theft FROM Motor Vehicle Under \$5,000	1	24	6.8	163.2	4	24	6.8	163.2	
	Theft Under \$5,000 [SHOPLIFTING]	0	10	6.8	68.0	0	19	6.8	129.2	
	Trafficking in Stolen Goods over \$5,000 (incl. possession wi	0	1	6.8	6.8	0	0		0.0	
	Possession of Stolen Goods over \$5,000	0	1	6.8	6.8	0	3	6.8	20.4	
	Possession of Stolen Goods under \$5,000	0	7	6.8	47.6	0	2	6.8	13.6	
	Fraud -Master code	0	2	6.8	13.6	0	2	6.8	13.6	
	Fraud - Steal/Forge/Poss./ Use Credit Card	0	5	6.8	34.0	0	3	6.8	20.4	



						2010			
Billing Catego	ories			2020				2019	
(Billing categorie traditional crime	es below do not match groupings)	November	Year to Date	Time Standard	Year To Date Weighted Hours	November	Year to Date	Time Standard	Year To Date Weighted Hours
Property Crime Violations	Fraud - False Pretence < = \$5,000	0	1	6.8	6.8	0	0		0.0
	Fraud - Forgery & Uttering	0	1	6.8	6.8	0	3	6.8	20.4
	Fraud - Fraud through mails	0	0		0.0	0	2	6.8	13.6
	Fraud -Money/ property/security > \$5,000	0	2	6.8	13.6	2	8	6.8	54.4
	Fraud -Money/ property/security <= \$5,000	0	17	6.8	115.6	0	12	6.8	81.6
	Fraud - Other	0	19	6.8	129.2	0	12	6.8	81.6
	Personation with Intent (fraud)	0	0		0.0	0	2	6.8	13.6
	Identity Fraud	0	4	6.8	27.2	0	2	6.8	13.6
	Mischief - master code	1	45	6.8	306.0	5	40	6.8	272.0
	Interfere with lawful use, enjoyment of property	0	2	6.8	13.6	0	3	6.8	20.4
	Property Damage	0	2	6.8	13.6	1	7	6.8	47.6
	Total	10	291	6.8	1,978.8	20	321	6.8	2,182.8
Other Criminal Code	Offensive Weapons- Explosives	0	0		0.0	0	1	7.9	7.9
Violations (Excluding traffic)	Offensive Weapons- Possession of Weapons	0	4	7.9	31.6	0	3	7.9	23.7
	Offensive Weapons- Prohibited	0	0		0.0	0	1	7.9	7.9
	Offensive Weapons- Other Offensive Weapons	0	0		0.0	0	1	7.9	7.9
	Offensive Weapons- Other Weapons Offences	0	1	7.9	7.9	0	3	7.9	23.7
	Bail Violations - Master code	0	1	7.9	7.9	0	1	7.9	7.9
	Bail Violations - Fail To Comply	2	30	7.9	237.0	6	35	7.9	276.5
	Bail Violations - Appearance Notice	0	0		0.0	0	1	7.9	7.9
	Bail Violations - Others	0	1	7.9	7.9	0	4	7.9	31.6
	Possession Of Counterfeit Money	0	3	7.9	23.7	0	0		0.0
	Uttering Counterfeit Money	0	1	7.9	7.9	0	0		0.0



				0000				0010	
Billing Catego	ories			2020				2019	
traditional crime	es below do not match groupings)	November	Year to Date	Time Standard	Year To Date Weighted Hours	November	Year to Date	Time Standard	Year To Date Weighted Hours
Other Criminal Code	Counterfeit Money - Others	0	1	7.9	7.9	0	1	7.9	7.9
Violations (Excluding	Disturb the Peace	0	6	7.9	47.4	0	6	7.9	47.4
traffic)	Indecent acts -Master code	0	1	7.9	7.9	0	0		0.0
	Indecent acts -Other	0	1	7.9	7.9	0	1	7.9	7.9
	Child Pornography - Possess child pornography	0	1	7.9	7.9	0	0		0.0
	Child Pornography - Making or distributing	0	1	7.9	7.9	0	0		0.0
	Public Morals	0	0		0.0	0	1	7.9	7.9
	Obstruct Public Peace Officer	0	1	7.9	7.9	0	0		0.0
	Trespass at Night	0	3	7.9	23.7	0	0		0.0
	Fail to Attend Court	0	3	7.9	23.7	0	6	7.9	47.4
	Breach of Probation	1	10	7.9	79.0	0	15	7.9	118.5
	Offensive Weapons- Careless use of firearms	0	0		0.0	0	1	7.9	7.9
	Disobey court order/Misconduct executing process	0	0		0.0	1	2	7.9	15.8
	Obstruct Justice/Fabricate Evidence	0	0		0.0	1	1	7.9	7.9
	Public mischief - mislead peace officer	0	1	7.9	7.9	0	1	7.9	7.9
	Utter Threats to damage property	0	0		0.0	0	3	7.9	23.7
	Animals - Cruelty	0	1	7.9	7.9	0	3	7.9	23.7
	Animals - Others	0	0		0.0	0	1	7.9	7.9
	False Fire Alarm (C.C. Charge)	0	1	7.9	7.9	0	0		0.0
	Total	3	72	7.9	568.8	8	92	7.9	726.8
Drug	Possession Cocaine	0	1	6.4	6.4	0	0		0.0
Possession	Possession Other Controlled Drugs and Substance Act	0	2	6.4	12.8	0	1	6.4	6.4
_	Possession - Methamphetamine (Crystal Meth)	0	1	6.4	6.4	0	4	6.4	25.6
	Possession û Opioid (other than heroin)	0	3	6.4	19.2	0	0		0.0
	DRUG Operation - Master Code	0	1	6.4	6.4	0	0		0.0
	Drug related occurrence	0	9	6.4	57.6	2	11	6.4	70.4





Billing Cate				2020		2019			
	ries below do not match	November	Year to Date	Time Standard	Year To Date Weighted Hours	November	Year to Date	Time Standard	Year To Date Weighted Hours
Drug Possession	Total	0	17	6.4	108.8	2	16	6.4	102.4
Drugs	Trafficking Other Controlled Drugs and Substance Act	0	1	37.0	37.0	0	6	37.0	222.0
	Trafficking û Opioid (other than heroin)	0	2	37.0	74.0	0	1	37.0	37.0
	Total	0	3	37.0	111.0	0	7	37.0	259.0
Statutes &	Landlord/Tenant	0	14	3.3	46.2	1	30	3.3	99.0
Acts	Mental Health Act	4	40	3.3	132.0	5	62	3.3	204.6
	Mental Health Act - No contact with Police	1	5	3.3	16.5	0	13	3.3	42.9
	Mental Health Act - Attempt Suicide	1	10	3.3	33.0	1	7	3.3	23.1
	Mental Health Act û Threat of Suicide	2	36	3.3	118.8	6	35	3.3	115.5
	Mental Health Act - Voluntary Transport	1	17	3.3	56.1	2	16	3.3	52.8
	Mental Health Act - Placed on Form	1	16	3.3	52.8	1	9	3.3	29.7
	Custody Dispute	0	0		0.0	0	1	3.3	3.3
	Trespass To Property Act	3	41	3.3	135.3	4	32	3.3	105.6
	Total	13	179	3.3	590.7	20	205	3.3	676.5
Operational	Animal -Master code	0	0		0.0	0	2	3.6	7.2
	Animal - Bear Complaint	0	0		0.0	0	1	3.6	3.6
	Animal - Left in Vehicle	0	2	3.6	7.2	0	3	3.6	10.8
	Animal Rabid	0	2	3.6	7.2	1	3	3.6	10.8
	Animal Bite	0	2	3.6	7.2	1	4	3.6	14.4
	Animal Stray	1	16	3.6	57.6	2	9	3.6	32.4
	Animal Injured	3	16	3.6	57.6	0	1	3.6	3.6
	Animal - Other	0	5	3.6	18.0	0	15	3.6	54.0
	Animal - Dog Owners Liability Act	0	4	3.6	14.4	2	6	3.6	21.6
	Alarm -Others	0	0		0.0	0	5	3.6	18.0
	Domestic Disturbance	2	47	3.6	169.2	7	51	3.6	183.6
	Suspicious Person	7	187	3.6	673.2	18	188	3.6	676.8
	Phone -Master code	0	3	3.6	10.8	0	0		0.0
	Phone -Nuisance - No Charges Laid	0	1	3.6	3.6	0	2	3.6	7.2
	Phone -Obscene - No Charges Laid	0	1	3.6	3.6	0	0		0.0



					er - 2020			2040		
Billing Cate				2020		2019				
traditional crim	ries below do not match ne groupings)	November	Year to Date	Time Standard	Year To Date Weighted Hours	November	Year to Date	Time Standard	Year To Date Weighted Hours	
Operational	Phone -Threatening - No Charges Laid	0	2	3.6	7.2	0	0		0.	
	Phone -Other - No Charges Laid	0	1	3.6	3.6	1	5	3.6	18.	
	False Fire Alarm - Building	0	0		0.0	0	1	3.6	3.	
	Fire - Building	1	5	3.6	18.0	0	7	3.6	25.	
	Fire - Vehicle	1	2	3.6	7.2	0	4	3.6	14.	
	Fire - Other	2	4	3.6	14.4	0	1	3.6	3	
	Insecure Condition - Master code	0	7	3.6	25.2	0	1	3.6	3.	
	Insecure Condition - Building	0	0		0.0	0	2	3.6	7.	
	Insecure Condition - Others	0	0		0.0	0	1	3.6	3	
	Missing Person - Master code	0	2	3.6	7.2	0	0		0	
	Missing Person under 12	1	1	3.6	3.6	0	2	3.6	7	
	Missing Person 12 & older	0	4	3.6	14.4	0	13	3.6	46	
	Missing Person Located 12 & older	1	9	3.6	32.4	0	10	3.6	36	
	Noise Complaint - Master code	3	45	3.6	162.0	0	11	3.6	39	
	Noise Complaint - Vehicle	0	0		0.0	0	2	3.6	7	
	Noise Complaint - Residence	0	1	3.6	3.6	0	21	3.6	75	
	Noise Complaint - Business	0	0		0.0	0	1	3.6	3	
	Noise Complaint - Animal	0	1	3.6	3.6	1	3	3.6	10	
	Noise Complaint - Others	0	3	3.6	10.8	0	3	3.6	10	
	Accident - non-MVC - Master code	0	1	3.6	3.6	0	0		0	
	Accident - non-MVC - Industrial	0	0		0.0	0	1	3.6	3	
	Accident -non MVC - Others	0	1	3.6	3.6	0	0		C	
	Found Property - Master code	3	58	3.6	208.8	3	18	3.6	64	
	Found - License Plate	0	1	3.6	3.6	0	2	3.6	7	
	Found - Computer, parts & accessories	0	0		0.0	0	1	3.6	3	
	Found - Vehicle Accessories	0	0		0.0	0	2	3.6	7	



					- 2020	2019				
Billing Cate	gories ries below do not match			2020						
traditional crim	ne groupings)	November	Year to Date	Time Standard	Year To Date Weighted Hours	November	Year to Date	Time Standard	Year To Date Weighted Hours	
Operational	Found-Personal Accessories	0	3	3.6	10.8	2	21	3.6	75.6	
	Found-Household Property	0	3	3.6	10.8	0	5	3.6	18.0	
	Found-Sporting Goods, Hobby Equip.	0	0		0.0	1	1	3.6	3.0	
	Found-Machinery & Tools	0	1	3.6	3.6	0	0		0.	
	Found-Bicycles	0	2	3.6	7.2	1	12	3.6	43.	
	Found-Others	0	3	3.6	10.8	0	10	3.6	36.	
	Lost Property -Master code	2	9	3.6	32.4	2	6	3.6	21.0	
	Lost License Plate	0	0		0.0	0	4	3.6	14.4	
	Lost - Vehicle Accessories	0	0		0.0	0	1	3.6	3.6	
	Lost-Personal Accessories	0	3	3.6	10.8	0	9	3.6	32.4	
	Lost-Household Property	0	1	3.6	3.6	0	0		0.0	
	Lost- Radio,TV,Sound- Reprod. Equip.	0	0		0.0	0	2	3.6	7.3	
	Lost-Others	0	1	3.6	3.6	0	3	3.6	10.	
	Sudden Death - Accidental	0	1	3.6	3.6	0	0		0.	
	Sudden Death - Drowning	0	0		0.0	0	1	3.6	3.	
	Sudden Death - Suicide	0	1	3.6	3.6	0	0		0.	
	Sudden Death - Natural Causes	0	12	3.6	43.2	0	9	3.6	32.	
	Sudden Death - Others	0	3	3.6	10.8	0	2	3.6	7.	
	Suspicious Vehicle	6	80	3.6	288.0	7	65	3.6	234.	
	Trouble with Youth	1	12	3.6	43.2	2	25	3.6	90.	
	Medical Assistance - Other	0	0		0.0	0	6	3.6	21.	
	Vehicle Recovered - Automobile	0	3	3.6	10.8	1	7	3.6	25.	
	Vehicle Recovered - Trucks	0	0		0.0	0	5	3.6	18.	
	Vehicle Recovered - Motorcycles	0	1	3.6	3.6	0	0		0.	
	Vehicle Recovered - All Terrain Veh	0	0		0.0	0	1	3.6	3.	
	Vehicle Recovered - Other	0	1	3.6	3.6	0	0		0.0	



Billing Categories (Billing categories below do not match traditional crime groupings)				2020		2019				
		November	Year to Date	Time Standard	Year To Date Weighted Hours	November	Year to Date	Time Standard	Year To Date Weighted Hours	
Operational	Unwanted Persons	3	31	3.6	111.6	3	39	3.6	140.4	
	Neighbour Dispute	3	42	3.6	151.2	1	41	3.6	147.6	
	By-Law -Master code	0	1	3.6	3.6	0	0		0.0	
	Noise By-Law	0	2	3.6	7.2	0	1	3.6	3.6	
	Dogs By-Law	0	0		0.0	0	2	3.6	7.2	
	Other Municipal By- Laws	0	11	3.6	39.6	0	8	3.6	28.8	
	Fireworks By-Law	0	2	3.6	7.2	0	0		0.0	
	Traffic By-Law	1	3	3.6	10.8	0	3	3.6	10.8	
	Assist Fire Department	0	3	3.6	10.8	0	6	3.6	21.6	
	Assist Public	12	215	3.6	774.0	14	192	3.6	691.2	
	Distressed/Overdue Motorist	0	1	3.6	3.6	1	4	3.6	14.4	
	Compassionate Message	0	0		0.0	0	2	3.6	7.2	
	Family Dispute	1	44	3.6	158.4	2	45	3.6	162.0	
	Total	54	929	3.6	3,344.4	73	940	3.6	3,384.0	
Operational2	False Alarm- Accidental Trip	0	0		0.0	0	25	1.3	32.5	
	False Alarm- Malfunction	0	0		0.0	0	16	1.3	20.8	
	False Holdup Alarm- Accidental Trip	2	6	1.3	7.8	0	1	1.3	1.3	
	False Alarm -Others	8	84	1.3	109.2	9	53	1.3	68.9	
	False Alarm - Cancelled	0	1	1.3	1.3	0	28	1.3	36.4	
	Keep the Peace	1	26	1.3	33.8	6	29	1.3	37.7	
	911 call / 911 hang up	4	32	1.3	41.6	2	145	1.3	188.5	
	911 hang up - Pocket Dial	0	0		0.0	6	58	1.3	75.4	
	911 call - Dropped Cell	1	23	1.3	29.9	16	84	1.3	109.2	
	Total	16	172	1.3	223.6	39	439	1.3	570.7	
Traffic	MVC (MOTOR VEHICLE COLLISION) -Master code	0	2	3.4	6.8	0	0		0.0	
	MVC - Personal Injury (MOTOR VEHICLE COLLISION)	2	16	3.4	54.4	1	1	3.4	3.4	
	MVC - Prop. Dam. Non Reportable	5	28	3.4	95.2	5	50	3.4	170.0	

OPP.

Calls For Service (CFS) Billing Summary Report

Municipality of South Huron November - 2020

Billing Categories (Billing categories below do not match traditional crime groupings)		2020				2019			
		November	Year to Date	Time Standard	Year To Date Weighted Hours	November	Year to Date	Time Standard	Year To Date Weighted Hours
Traffic	MVC - Prop. Dam. Reportable (MOTOR VEHICLE COLLISION)	3	50	3.4	170.0	11	58	3.4	197.2
	MVC - Prop. Dam. Failed to Remain (MOTOR VEHICLE COLLISION)	1	9	3.4	30.6	0	13	3.4	44.2
	MVC - Fatal (MOTOR VEHICLE COLLISION)	0	1	3.4	3.4	0	1	3.4	3.4
	MVC - Others (MOTOR VEHICLE COLLISION)	0	0		0.0	0	1	3.4	3.4
	Total	11	106	3.4	360.4	17	124	3.4	421.6
Total		113	1,846		8,510.8	189	2,234		9,754.8

Note to Detachment Commanders:

- The content of each report is to be shared by the Detachment Commander <u>only</u> with the municipality for which it was generated. The municipality may treat this as a public document and distribute it as they wish.
- All data is sourced from the Niche RMS application. Included are 'reported' occurrences (actuals and unfounded occurrences) for 'billable' occurrences ONLY. Data is refreshed on a weekly basis.
- The Traffic category includes motor vehicle collision (MVC) occurrences entered into Niche (UCR code 8521). MVCs are NOT sourced from the eCRS application for this report.
- Only the primary violation is counted within an occurrence.
- Time standards displayed are for the 2017 billing period.

Note to Municipalities:

- Data contained within this report is dynamic in nature and numbers will change over time as the Ontario Provincial Police continues to investigate and solve crime.
- This report is NOT to be used for crime trend analysis as not all occurrences are included.
- Data groupings within this report do not match traditional crime groupings seen in other public reports such as the OPP Police Services Board reports or Statistics Canada reporting.