SOUTH HURON POLICE SERVICES BOARD

Municipality of South Huron Verity Room – 4:05 pm Tuesday, March 10, 2020

AGENDA

- 1. Call to Order and Welcome
- 2. Disclosure of Pecuniary Interest and General Nature thereof
- 3. Changes/Additions to the Agenda
- 4. Approval of the Agenda
- 5. Approval of Minutes of previous meeting
- 6. O.P.P. Report
- 7. Delegations
- 8. Community Safety and Well-being Plan
- 9. Correspondence
 - Office of Lisa Thompson Appointment of Provincial Representative, Dave Frayne
- 10. New Business
- 11. Unfinished Business
 - Policing and Safety Tag Lines
- 12. Date of Next Meeting Tuesday, April 14, 2020
- 13. Adjournment



SOUTH HURON POLICE SERVICES BOARD

South Huron Municipal Office – Verity Room Tuesday, February 11, 2020 – 4:05 pm

Members Present

Chair Jim Dietrich Member Mark Hartman

OPP Staff Sgt David Sinko
Recording Secretary Rebekah Msuya-Collison

Administration Justin Finkbeiner Regrets Jo-Anne Fields

OPP Inspector/Interim Commander Rob Scott

Dave Frayne

1. Call to Order & Welcome

Chair Jim Dietrich called the meeting to order at 4:05 pm and welcomed the members to the meeting, thanking them for their commitment to policing in South Huron.

2. Disclosure of Pecuniary Interest and General Nature Thereof

None declared

3. Changes/Additions to the Agenda

- None

4. Approval of the Agenda

Motion - 06/02/20

Moved by: Mark Hartman Seconded by: Jim Dietrich

"That the Agenda be approved as circulated."

Disposition: Carried

5. Approval of the Minutes

Motion - 07/02/20

Moved by: Mark Hartman Seconded by: Jim Dietrich

"That the minutes of January 07, 2020 meeting be approved as circulated."

Disposition: Carried

6. O.P.P. Report

- OPP Staff Sgt David Sinko provided regrets from OPP Inspector/Interim Commander Rob Scott.
- Detailed reports were distributed prior to the meeting for review and to allow for effective discussion at the Board meeting.
- Staff Sgt David Sinko provided a comprehensive overview and explanation of the January report and noted that new format requested by the Board.
- The Board made note that calls for serve for January as listed per month seems high, Staff Sgt Sinko will check and confirm if it is for the month, will also check if report shows county wide and not just South Huron.
 - Staff Sgt Sinko explained the stats for January, 286 calls for service. Staff Sgt Sinko will look into it further as the report may include split calls but that the report appears to be accurate
- Year over year there have been no major changes in report numbers
- Clearance rates discussed, rate depends on how arrest is made and that yearly percentages are a more true indicator of clearance rates versus monthly percentages
- Crime Stoppers report was not available at the printing of the O.P.P Report
- Media releases being sent out regarding education, traffic conditions, and safety throughout South Huron
- Violent crimes remain unchanged
- Mobile Crisis Response Team worker has been engaged in proactive work and is a shared resource between Huron Perth and Stratford Police with access to services on the front line.
 - The Chair stated that to have accesses to a Mobile Crisis Team worker is a great resource to have in the community and surrounding area.
- OPP are reminding members of the community to lock their vehicles when not in use, to drive according to weather conditions and drive slow during winter weather storms

Motion - 08/02/20

Moved by: Mark Hartman Seconded by: Jim Dietrich

"That the O.P.P. Report be received as presented."

Disposition: Carried

7. Delegations

- None

8. Community Safety and Well-Being Plan

- Community Safety and Well-being Plan Update. Municipal staff members R. Msuya-Collison and J. Finkbeiner provided an update in regards to the Community Safety and Well-being Plan.
- South Huron Community Safety and Well-being Survey is open to the public to participate through the South Huron website, or by requesting a paper copy at the municipal office.
- The survey is being completed with the assistance of the Huron County Community Safety and Well-being Plan Working Group.

9. Correspondence

- Correspondence is forwarded to Board members as received

10. New Business

No new business.

11. <u>Unfinished Business</u>

- No unfinished business

12. <u>Date of Next Meeting</u>

Next meeting of the Police Service Board will be held at the South Huron Municipal Office on Tuesday, March 10, 2020 at 4:05 pm or at the call of the Chair.

13. Adjournment

Motion - 09/02/20

Moved by: Mark Hartman Seconded by: Jim Dietrich

"That the meeting be adjourned at 4:39 pm."

Disposition: Carried

Recording Secretary – R. Msuya-Collison

Date



SOUTH HURON POLICE SERVICES BOARD REPORT





FEBRUARY 2020

Inspector Rob Scott – Detachment Commander

Huron County OPP Community Safety and Engagement Report South Huron February 2020

2019: 247				
2017. 247		2018: 320		
	Nil			
	Nil			
	Nil			
it				
	t	Nil Nil	Nil Nil	

DAR - Community Safety A	/ Mobilization Hours
--------------------------	----------------------

Number of Cruiser Patrol Hours:	205.25
Number of Foot Patrol Hours:	12.25
Number of School Patrol Hours:	4
Number of Specialized Patrol Hours:	Nil
Number of Focused Patrol Hours:	Nil
Number of Community Mobilization Hours:	1
Number of RIDE Program Hours:	6
Number of Auxiliary Hours:	NA

Huron County OPP Community Safety and Engagement Report South Huron February 2020

Detachment Initiatives

Number of Targeted Media Releases:	Five media releases were placed on the Huron County Media Portal relating to South Huron
	Media releases are put out to in an attempt to educate, create awareness, and emphasize the need for the public's help in solving crimes.
Crime and Traffic Campaigns/Initiatives:	There were 14 collisions in South Huron in February (9 Property Damage, 3 Personal Injury, 2 Fail to Remain (parking lot related)).
	During the month of February there were 2 RIDE programs in South Huron resulting in no charges. There was 1 impaired driver (alcohol) charged in February.
Public Education Campaigns:	Media releases were issued this past month pertaining to county-wide information and/or public education campaigns, including lock it or lose it. Out of 16 vehicles stolen within the County this year, 88% had keys left in
	the vehicle, and the vehicles were unlocked.
Crime Stoppers:	February Report not available.
Continuous Learning:	Block training: 8 Officers Major Case Management: 1 Officer Health and Safety Training: 1 Officer ERT Wilderness Survival, MSV: 1 Officer

Community Engagement

School/Youth Officer	There was 1 incident of trouble with youth in February at South Huron
Hours / Calls for	District High School
Service:	
Community	PC Van Mierlo continues to attend the weekly situation table in Seaforth and
Mobilization Officer:	he works closely with agencies to assist members of the public.

Huron County OPP Community Safety and Engagement Report South Huron February 2020

	There were 9 mental health call for service in South Huron in February. Down from 10 in the same month in 2019.
Focused Patrol Initiatives:	There were no focused patrols scheduled for February.
Community Events:	No events

Noteworthy Occurrences

- 1 Impaired Driving occurrence
- 1 home invasion robbery with a weapon, in Huron Park. Investigation ongoing
- January/ February 3 suspected drug related overdoses in Huron County.
- 1 Shoplifting arrest resulting in drug possession charges.

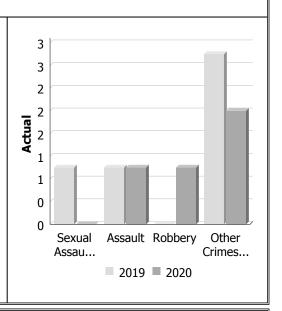
Looking Forward

Trends:	Violent Crimes remains virtually unchanged from February 2019.
	Break and enter occurrences are down 86% this February vs 2019.
	Mental Health calls have dropped from 10 in February 2019 to 9 in February 2020. Crisis Team member continues to be engaged with proactive and reactive responses within Huron County.
Detachment	Current Vacancies / Block Training / Other Training / Annual Leave
Pressures:	 Staffing pressures resulting from retirements, transfers, developmental opportunities, parental/maternity leaves, workplace accommodations
Community Pressures:	Continued vehicle thefts that contribute to associated crimes within South Huron and surrounding communities.

Police Services Board Report for South Huron Records Management System February - 2020

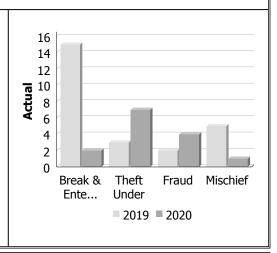
Violent	Crime
---------	-------

Violent Crime							
Actual	February			Year to Date - February			
	2019	2020	% Change	2019	2020	% Change	
Murder	0	0		0	0	1	
Other Offences Causing Death	0	0		0	0	1	
Attempted Murder	0	0		0	0	1	
Sexual Assault	1	0	-100.0%	1	0	-100.0%	
Assault	1	1	0.0%	5	5	0.0%	
Abduction	0	0		0	0		
Robbery	0	1		0	1		
Other Crimes Against a Person	3	2	-33.3%	3	4	33.3%	
Total	5	4	-20.0%	9	10	11.1%	



Property Crime

Actual	February			Year to Date - February		
	2019	2020	% Change	2019	2020	% Change
Arson	0	0		0	0	
Break & Enter	15	2	-86.7%	24	3	-87.5%
Theft Over	0	0	-	2	2	0.0%
Theft Under	3	7	133.3%	9	16	77.8%
Have Stolen Goods	0	0		0	1	
Fraud	2	4	100.0%	3	6	100.0%
Mischief	5	1	-80.0%	7	5	-28.6%
Total	25	14	-44.0%	45	33	-26.7%



Drug Crime

Actual	February			Year to Date - February		
	2019	2020	% Change	2019	2020	% Change
Possession	0	0		0	0	
Trafficking	0	0		0	0	
Importation and Production	0	0		0	0	
Total	0	0		0	0	



Detachment: 6G - HURON **Location code(s):** 6G10 - EXETER

Area code(s): 6119 - Municipality of South Huron

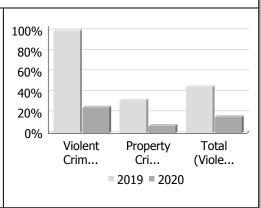
Data source date: Report Go

2020/02/29


Report Generated by: Sinko, David

Police Services Board Report for South Huron Records Management System February - 2020

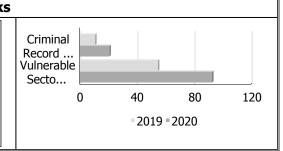
Clearance Rate								
Clearance Rate		Februar	у	Year to Date - February				
	2019	2020	Difference	2019	2020	Difference		
Violent Crime	100.0%	25.0%	-75.0%	100.0%	40.0%	-60.0%		
Property Crime	32.0%	7.1%	-24.9%	26.7%	15.2%	-11.5%		
Drug Crime								
Total (Violent, Property & Drug)	45.2%	15.8%	-29.4%	40.0%	26.1%	-13.9%		



Unfounded						
Unfounded	February Year to Date - February					
	2019	2020	% Change	2019	2020	% Change
Total (Violent, Property & Drug)	4	2	-50.0%	6	6	0.0%



Criminal Record and Vulnerable Sector Screening Checks										
Actual		Febru	ary	Year to Date - February						
	2019	2020	% Change	2019	2020	% Change				
Criminal Record Checks	11	21	90.9%	24	40	66.7%				
Vulnerable Sector Screening Checks	55	93	69.1%	142	158	11.3%				



Data contained within this report is dynamic in nature and numbers will change over time as the Ontario Provincial Police continue to investigate and solve crime.

Data Utilized

- Major Crimes
- Niche RMS All Offence Level Business Intelligence Cube

Detachment: 6G - HURON Location code(s): 6G10 - EXETER

Area code(s): 6119 - Municipality of South Huron

Data source date:

Report Generated by: 2020/02/29 Sinko, David





Municipality of South Huron February - 2020

		1		i ebiuai					
Billing Catego	ries			2020				2019	
traditional offine groupings)		February	Year to Date	Time Standard	Year To Date Weighted Hours	February	Year to Date	Time Standard	Year To Date Weighted Hours
Violent Criminal Code	Sexual Assault	0	0		0.0	2	2	15.9	31.8
	Assault With Weapon or Causing Bodily Harm-Level 2	0	2	15.9	31.8	1	1	15.9	15.9
	Assault-Level 1	1	3	15.9	47.7	0	4	15.9	63.6
	Robbery, With Threat of Violence	1	1	15.9	15.9	0	0		0.0
	Extortion	0	0		0.0	1	1	15.9	15.9
	Criminal Harassment	1	2	15.9	31.8	0	2	15.9	31.8
	Criminal Harassment - Offender Unknown	1	1	15.9	15.9	0	0		0.0
	Indecent/Harassing Communications	1	1	15.9	15.9	0	0		0.0
	Utter Threats to Person	0	1	15.9	15.9	3	3	15.9	47.7
	Total	5	11	15.9	174.9	7	13	15.9	206.7
Property Crime	Break & Enter	2	4	6.8	27.2	15	24	6.8	163.2
Violations	Theft Over - Other Theft	0	0		0.0	0	1	6.8	6.8
	Theft of - Trucks	0	0		0.0	0	1	6.8	6.8
	Theft of - Farm Vehicles	0	1	6.8	6.8	0	0		0.0
	Theft of - Construction Vehicles	0	1	6.8	6.8	0	0		0.0
	Theft under - Other Theft	1	5	6.8	34.0	2	4	6.8	27.2
	Theft Under - Gasoline Drive-off	2	5	6.8	34.0	2	3	6.8	20.4
	Theft FROM Motor Vehicle Under \$5,000	1	5	6.8	34.0	0	1	6.8	6.8
	Theft Under \$5,000 [SHOPLIFTING]	3	4	6.8	27.2	0	2	6.8	13.6
	Possession of Stolen Goods over \$5,000	0	1	6.8	6.8	0	0		0.0
	Fraud -Master code	0	1	6.8	6.8	0	0		0.0
	Fraud - False Pretence <= \$5,000	1	1	6.8	6.8	0	0		0.0
	Fraud -Money/property/ security > \$5,000	1	1	6.8	6.8	0	0		0.0
	Fraud -Money/property/ security <= \$5,000	1	2	6.8	13.6	1	2	6.8	13.6
	Fraud - Other	1	1	6.8	6.8	2	2	6.8	13.6
	Mischief - master code	1	5	6.8	34.0	5	7	6.8	47.6
	Property Damage	0	0		0.0	0	1	6.8	6.8
	Total	14	37	6.8	251.6	27	48	6.8	326.4



Calls For Service (CFS) Billing Summary Report

Municipality of South Huron February - 2020

				February	7 - 2020				
Billing Catego	ries			2020				2019	
(Billing categories below do not match traditional crime groupings)		February	Year to Date	Time Standard	Year To Date Weighted Hours	February	Year to Date	Time Standard	Year To Date Weighted Hours
Other Criminal Code Violations (Excluding traffic)	Offensive Weapons- Explosives	0	0		0.0	0	1	7.9	7.9
	Bail Violations - Fail To Comply	3	6	7.9	47.4	1	2	7.9	15.8
	Bail Violations - Others	0	0		0.0	1	1	7.9	7.9
	Disturb the Peace	0	0		0.0	0	1	7.9	7.9
	Child Pornography - Possess child pornography	0	1	7.9	7.9	0	0		0.0
	Obstruct Public Peace Officer	0	1	7.9	7.9	0	0		0.0
	Fail to Attend Court	1	1	7.9	7.9	0	0		0.0
	Public mischief - mislead peace officer	1	1	7.9	7.9	0	0		0.0
	Utter Threats to damage property	0	0		0.0	0	1	7.9	7.9
	False Fire Alarm (C.C. Charge)	0	1	7.9	7.9	0	0		0.0
	Total	5	11	7.9	86.9	2	6	7.9	47.4
Drug Possession	Possession û Opioid (other than heroin)	1	1	6.4	6.4	0	0		0.0
	Drug related occurrence	1	1	6.4	6.4	0	0		0.0
	Total	2	2	6.4	12.8	0	0		0.0
Statutes & Acts	Landlord/Tenant	0	0		0.0	0	2	3.3	6.6
	Mental Health Act	2	3	3.3	9.9	6	13	3.3	42.9
	Mental Health Act - No contact with Police	0	0		0.0	1	1	3.3	3.3
	Mental Health Act - Attempt Suicide	0	1	3.3	3.3	0	1	3.3	3.3
	Mental Health Act û Threat of Suicide	2	5	3.3	16.5	4	8	3.3	26.4
	Mental Health Act - Voluntary Transport	1	4	3.3	13.2	2	4	3.3	13.2
	Mental Health Act - Placed on Form	0	1	3.3	3.3	0	2	3.3	6.6
	Trespass To Property Act	1	2	3.3	6.6	0	4	3.3	13.2
	Total	6	16	3.3	52.8	13	35	3.3	115.5
Operational	Animal Rabid	1	1	3.6	3.6	0	0		0.0
	Animal Stray	1	2	3.6	7.2	0	0		0.0
	Animal Injured	0	1	3.6	3.6	0	0		0.0
	Animal - Other	1	1	3.6	3.6	1	1	3.6	3.6
	Alarm -Others	0	0		0.0	1	2	3.6	7.2
	Domestic Disturbance	3	6	3.6	21.6	5	6	3.6	21.6



Calls For Service (CFS) Billing Summary Report

Municipality of South Huron February - 2020

		1		rebruary	- 2020					
Billing Categ				2020		2019				
(Billing categories below do not match raditional crime groupings)		February	Year to Date	Time Standard	Year To Date Weighted Hours	February	Year to Date	Time Standard	Year To Date Weighted Hours	
	Suspicious Person	10	20	3.6	72.0	8	19	3.6	68.4	
	Phone -Master code	0	1	3.6	3.6	0	0		0.0	
	Phone -Nuisance - No Charges Laid	0	0		0.0	1	1	3.6	3.6	
	False Fire Alarm - Building	0	0		0.0	1	1	3.6	3.6	
	Fire - Building	2	2	3.6	7.2	0	1	3.6	3.6	
	Fire - Vehicle	0	0		0.0	1	1	3.6	3.6	
	Insecure Condition - Master code	1	1	3.6	3.6	0	0		0.0	
	Missing Person -Master code	0	1	3.6	3.6	0	0		0.0	
	Missing Person 12 & older	0	1	3.6	3.6	1	3	3.6	10.8	
	Missing Person Located 12 & older	0	1	3.6	3.6	1	1	3.6	3.6	
	Noise Complaint - Master code	1	3	3.6	10.8	0	0		0.0	
	Noise Complaint - Vehicle	0	0		0.0	0	1	3.6	3.	
	Noise Complaint - Residence	0	0		0.0	2	3	3.6	10.8	
	Found Property -Master code	2	7	3.6	25.2	0	0		0.0	
	Found-Personal Accessories	0	0		0.0	0	1	3.6	3.0	
	Found-Others	0	1	3.6	3.6	1	1	3.6	3.	
	Lost Property -Master code	1	2	3.6	7.2	0	0		0.0	
	Lost License Plate	0	0		0.0	2	2	3.6	7.3	
	Lost-Personal Accessories	0	0		0.0	1	2	3.6	7.:	
	Lost-Radio,TV,Sound-Reprod. Equip.	0	0		0.0	1	1	3.6	3.0	
	Lost-Others	1	1	3.6	3.6	0	0		0.0	
	Sudden Death - Natural Causes	1	3	3.6	10.8	0	0		0.0	
	Sudden Death - Others	0	2	3.6	7.2	0	0		0.	
	Suspicious Vehicle	9	15	3.6	54.0	4	9	3.6	32.	
	Trouble with Youth	2	2	3.6	7.2	0	0		0.	
	Medical Assistance - Other	0	0		0.0	0	1	3.6	3.	
	Vehicle Recovered - Automobile	0	1	3.6	3.6	0	0		0.	
	Unwanted Persons	2	3	3.6	10.8	0	3	3.6	10.8	
	Neighbour Dispute	4	8	3.6	28.8	3	4	3.6	14.4	





Municipality of South Huron February - 2020

		1							
Billing Catego	ories			2020				2019	
(Billing categories below do not match traditional crime groupings)		February	Year to Date	Time Standard	Year To Date Weighted Hours	February	Year to Date	Time Standard	Year To Date Weighted Hours
	Other Municipal By- Laws	0	2	3.6	7.2	0	0		0.0
	Assist Fire Department	1	2	3.6	7.2	1	1	3.6	3.6
	Assist Public	13	23	3.6	82.8	11	19	3.6	68.4
	Family Dispute	2	4	3.6	14.4	3	4	3.6	14.4
	Total	58	117	3.6	421.2	49	88	3.6	316.8
Operational2	False Alarm-Accidental Trip	0	0		0.0	2	4	1.3	5.2
	False Alarm- Malfunction	0	0		0.0	2	3	1.3	3.9
	False Holdup Alarm- Accidental Trip	2	2	1.3	2.6	0	0		0.0
	False Alarm -Others	6	12	1.3	15.6	5	6	1.3	7.8
	False Alarm -Cancelled	0	0		0.0	2	6	1.3	7.8
	Keep the Peace	3	4	1.3	5.2	1	3	1.3	3.9
	911 call / 911 hang up	0	4	1.3	5.2	9	21	1.3	27.3
	911 hang up - Pocket Dial	0	0		0.0	1	2	1.3	2.6
	911 call - Dropped Cell	2	6	1.3	7.8	0	3	1.3	3.9
	Total	13	28	1.3	36.4	22	48	1.3	62.4
Traffic	MVC (MOTOR VEHICLE COLLISION) -Master code	1	2	3.4	6.8	0	0		0.0
	MVC - Personal Injury (MOTOR VEHICLE COLLISION)	2	4	3.4	13.6	0	0		0.0
	MVC - Prop. Dam. Non Reportable	2	5	3.4	17.0	6	13	3.4	44.2
	MVC - Prop. Dam. Reportable (MOTOR VEHICLE COLLISION)	4	9	3.4	30.6	3	9	3.4	30.6
	MVC - Prop. Dam. Failed to Remain (MOTOR VEHICLE COLLISION)	2	3	3.4	10.2	3	4	3.4	13.6
	Total	11	23	3.4	78.2	12	26	3.4	88.4
Total		114	245		1,114.8	132	264		1,163.6

Note to Detachment Commanders:

- The content of each report is to be shared by the Detachment Commander <u>only</u> with the municipality for which it was generated. The municipality may treat this as a public document and distribute it as they wish.
- All data is sourced from the Niche RMS application. Included are 'reported' occurrences (actuals and unfounded occurrences) for 'billable' occurrences ONLY. Data is refreshed on a weekly basis.
- The Traffic category includes motor vehicle collision (MVC) occurrences entered into Niche (UCR code 8521). MVCs are NOT sourced from the eCRS application for this report.
- Only the primary violation is counted within an occurrence.
- Time standards displayed are for the 2017 billing period.

Calls For Service (CFS) Billing Summary Report



Municipality of South Huron February - 2020

Note to Municipalities:

- Data contained within this report is dynamic in nature and numbers will change over time as the Ontario Provincial Police continues to investigate and solve crime.
- This report is NOT to be used for crime trend analysis as not all occurrences are included.
- Data groupings within this report do not match traditional crime groupings seen in other public reports such as the OPP Police Services Board reports or Statistics Canada reporting.